UNIVERSIDADE FEDERAL DO RIO GRANDE DO SUL FACULDADE DE AGRONOMIA PROGRAMA DE PÓS-GRADUAÇÃO EM ZOOTECNIA

Luísa Cardoso de Mello Bacharela em Ciência Biológicas Pontifícia Universidade Católica do Rio Grande do Sul

PRODUÇÃO INTEGRADA EM SISTEMAS AGROPECUÁRIOS: UTILIZAÇÃO DA FERRAMENTA SAFA/FAO

Porto Alegre, Rio Grande do Sul | Brasil Março 2021 LUÍSA CARDOSO DE MELLO

PRODUÇÃO INTEGRADA EM SISTEMAS AGROPECUÁRIOS: UTILIZAÇÃO DA FERRAMENTA SAFA/FAO

Dissertação apresentada como requisito para obtenção do Grau de Mestre em Zootecnia, na Faculdade de Agronomia, da Universidade Federal do Rio Grande do Sul.

Orientador: Prof. Dr. Paulo César de Faccio Carvalho

Porto Alegre, Rio Grande do Sul | Brasil Março | 2021

CIP - Catalogação na Publicação

Mello, Luísa Cardoso de PRODUÇÃO INTEGRADA EM SISTEMAS AGROPECUÁRIOS: UTILIZAÇÃO DA FERRAMENTA SAFA/FAO / Luísa Cardoso de Mello. -- 2021. 81 f. Orientador: Paulo César de Faccio Carvalho.
Dissertação (Mestrado) -- Universidade Federal do Rio Grande do Sul, Faculdade de Agronomia, Programa de Pós-Graduação em Zootecnia, Porto Alegre, BR-RS, 2021.
1. Produção Integrada em Sistemas Agropecuários. 2. SAFA. 3. Bovinocultura de leite. 4. Sustentabilidade.
5. Rotatínuo. I. Carvalho, Paulo César de Faccio, orient. II. Título.

Elaborada pelo Sistema de Geração Automática de Ficha Catalográfica da UFRGS com os dados fornecidos pelo(a) autor(a).

Luísa Cardoso de Mello Bacharela em Ciências Biológicas

DISSERTAÇÃO

Submetida como parte dos requisitos para obtenção do Grau de

MESTRE EM ZOOTECNIA

Programa de Pós-Graduação em Zootecnia Faculdade de Agronomia Universidade Federal do Rio Grande do Sul Porto Alegre (RS), Brasil

Aprovada em: 16.04.2021 Pela Banca Examinadora

Homologado em: 01/06/2021 Por

PAULO CESAR DE FACCIO CARVALHO PPG Zootecnia/UFRGS Orientador DANILO PEDRO STREIT JR. Coordenador do Programa de Pós-Graduação em Zootecnia

Marcos Augusto Paladini dos Santos IFSP Campus Barretos

Cordina Brimm Carolina Bremm UFRGS

aquel Barro

UFV

BISSANI CARLOS Diretor da Faculdade de Agronomia

AGRADECIMENTOS

Aos meus familiares, mas principalmente, agradeço a minha mãe, Angela Cardoso, pelo apoio em todos os momentos maravilhosos e difíceis, e pelo incentivo que me fez chegar até aqui. Por todo o amor incondicional transmitido, que me fez ter forças para superar os obstáculos impostos e, concluir mais essa jornada acadêmica. À minha avó, por todo o carinho, pelas risadas, aprendizado e pela presença em mais uma etapa da minha vida.

Aos meus amigos que se fizeram presente para rir e chorar, durante todos os altos e baixos de uma pós-graduação. Saibam que nada seria possível sem a presença de vocês, e que embora a distância deixe saudades, o suporte e a força sempre se fizeram presente.

Ao meu orientador, Paulo Carvalho, agradeço pela oportunidade de integrar o GPEP – Grupo de Pesquisa em Ecologia do Pastejo, pelo conhecimento compartilhado ao longo desse ano. Aos demais integrantes do grupo, agradeço também pelo apoio, receptividade e apoio transmitido.

À minha instituição, Universidade Federal do Rio Grande do Sul, bem como seus mestres e servidores. Ao Programa de Pós-Graduação em Zootecnia, e seus mestres, que nos direcional intelectual e profissionalmente.

À CAPES - Coordenação de Aperfeiçoamento de Pessoal de Nível Superior, pela bolsa que me foi concedida. Pela contribuição ao desenvolvimento científico do Brasil, disponibilizando recursos e condições, para que estudantes ao redor do mundo, possam pesquisar e desenvolver melhorias para o país.

PRODUÇÃO INTEGRADA EM SISTEMAS AGROPECUÁRIOS: UTILIZAÇÃO DA FERRAMENTA SAFA/FAO¹

Autora: Luísa Cardoso de Mello Orientador: Prof. Dr. Paulo Cesar de Faccio Carvalho

Resumo: O crescimento da população mundial e o abastecimento de alimentos necessário para tal, desencadeiam preocupações relacionadas às demandas de intensificação do setor agrícola versus a conservação dos recursos naturais. Sendo assim, a Agenda 2030, estabelecida pela FAO, propõe diretrizes a fim de estreitar a conexão entre o meio ambiente e as pessoas, que possam se tornar em ações para garantir produção, segurança alimentar, nutrição, consumo e agricultura sustentável. A Produção Integrada em Sistemas Agropecuários (PISA) consiste em um programa que reúne um conjunto de tecnologias e ferramentas voltadas para a construção de sistemas agrícolas sustentáveis. Nossa hipótese é que as propriedades rurais participantes do PISA são sustentáveis ao final do programa. Nesse sentido, este estudo teve como objetivo realizar uma avaliação da sustentabilidade, de acordo com a Avaliação de Sustentabilidade de Sistemas Agrícolas e Alimentares - SAFA / FAO, em todas as fazendas do projeto do PISA Missões no Estado do Rio Grande do Sul. As entrevistas conduzidas a partir de questionário composto de 100 perguntas do App SAFA SmallHolders, foram realizadas em 65 propriedades leiteiras no final do Projeto PISA Missões, e os dados foram compilados para calcular o índice de sustentabilidade para cada tema dentro das quatro dimensões estabelecidas no SAFA. Todos os 21 temas alcançaram o "Ótimo" nível de sustentabilidade na escala SAFA. Indicando assim, que os pilares do PISA - visão holística da propriedade, adoção do conceito do pastoreio rotatínuo de pastagens, práticas conservacionistas de manejo de solo, uso eficiente e racional de insumo e energia, bem-estar animal, além de gestão financeira - são capazes de desenvolver e/ou potencializar um sistema de produção leiteira sustentável.

Palavras chave: serviços de assessoria rural; agricultura familiar; desenvolvimento sustentável; produção de leite; avaliação de sustentabilidade.

¹Dissertação de Mestrado em Zootecnia – Plantas Forrageiras, Faculdade de Agronomia, Universidade Federal do Rio Grande do Sul, Porto Alegre, RS, Brasil (81p.), Março de 2021.

INTEGRATED CROP-LIVESTOCK SYSTEMS: USE OF THE SAFA / FAO TOOL²

Author: Luísa Cardoso de Mello Advisor: Prof. Dr. Paulo Cesar de Faccio Carvalho

Abstract: The growth of the world population and the supply of food necessary for this, trigger concerns related to the demands of intensification of the agricultural sector versus the conservation of natural resources. Thus, the 2030 Agenda, established by FAO, proposes guidelines in order to strengthen the connection between the environment and people, which can become actions to guarantee production, food security, nutrition, consumption and sustainable agriculture. PISA consists of a program that brings together a set of technologies and tools aimed at building sustainable agricultural systems. Our hypothesis is that the farms participating in PISA are sustainable at the end of the program. In this sense, this study aimed to carry out a sustainability assessment, according to the Sustainability Assessment of Agricultural and Food Systems - SAFA / FAO, on all farms of the PISA Missões in the State of Rio Grande do Sul. The interviews conducted using a questionnaire composed of 100 questions from the App SAFA SmallHolders, were performed in 65 dairy farms at the end of the PISA Missões Project, and the data were compiled to calculate the sustainability index for each theme within the four dimensions established in the SAFA. All 21 themes reached the "Best" level of sustainability on the SAFA scale. Thus, indicating that the pillars of PISA - holistic view of property, adoption of the Rotatinuous pasture management concept, conservationist soil management practices, efficient and rational use of input and energy, animal welfare, as well as financial management - are capable of develop and/or enhance a sustainable dairy production system.

Key words: rural advisory services; family farming; sustainable development; dairy production; sustainability assessment.

²Master of Science dissertation in Animal Sciense, Faculdade de Agronomia, Universidade Federal do Rio Grande do Sul, Porto Alegre, RS, Brazil, (81p.) March, 2021.

SUMÁRIO

CAPÍTULO I	12
1. INTRODUÇÃO	13
2. REVISÃO BIBLIGRÁFICA	15
2.1. Serviços Ecossistêmicos e Sustentabilidade	15
3. Sustentabilidade em Sistemas Agropecuários	17
4. Avaliação de Sustentabilidade de Alimentos e Agricultura (SAFA)	20
5. Sistemas Integrados de Produção Agropecuária – SIPA	22
6. Produção Integrada de Sistemas Agropecuários – PISA	23
7. Características da Produção Leiteira no Sul do Brasil	
8. HIPÓTESES E OBJETIVOS	
CAPÍTULO II	
9. ARE SMALLHOLDER DAIRY FARMS SUSTAINABLE? A CASE SOUTHERN BRAZIL	
9.1. Introduction	29
9.2. Materials and Methods	30
9.2.1. Integrated Production in Agricultural Systems (PISA)	30
9.2.1.1. How the PISA group is formed	31
9.2.1.2. Project participating farms:	31
9.2.1.3. Technological Diffusion Unit (UDT) and Productive Units (UPs)	31
9.2.1.4. Executing Entity (ATER)	31
9.2.2. Characterization of dairy farms in RS	32
9.2.3. Description of the PISA Missões Project	32
9.2.4. Sustainability assessment of dairy farms from PISA Missões Project	32
9.4.2. Description of SAFA Smallholders App	32
9.4.3. Sustainability assessment on farm	33
9.4.4. Data Manipulation 33	
9.3. Results 33	
9.3.1. Good Governance	35
9.3.2. Environmental Integrity	35

9.3.3. Economic Resilience	
9.3.4. Social Well-Being	37
9.4. Discussion	37
9.4.1. Good Governance 37	
9.4.2. Environmental Integrity	
9.4.3. Economic Resilience	
9.4.4. Social Well-Being 39	
9.5. Conclusions	40
9.6. References	40
10. CONSIDERAÇÕES FINAIS	
REFERÊNCIAS	
APÊNDICES	50
Apêndice 1 – Normas utilizadas para a preparação do capítulo II	51
VITA	81

CAPÍTULO I

LISTA DE FIGURAS

Figura 1 - Serviços ecossistêmicos e suas interações	16
Figura 2 - Níveis de avaliação de sustentabilidade baseados no SAFA	18
Figura 3 - Convergência de metas de sustentabilidade	20
Figura 4 - Estrutura SAFA	22

LISTA DE ABREVIATIRAS E SÍMBOLOS

- ACV Análise do ciclo de vida
- ANE Análise de redes ecológicas
- EMERGY Eficiência energética integral
- FAO Organização para a Alimentação e Agricultura das Nações Unidas
- FARSUL Federação da Agricultura do Estado do Rio Grande do Sul
- PISA Produção Integrada em Sistemas Agropecuários
- MAPA Ministério da Agricultura, Pecuária e Abastecimento
- SAFA Avaliação de Sustentabilidade de Alimentos e Agricultura
- SEBRAE Serviço Brasileiro de Apoio às Micro e Pequenas Empresas
- SENAR Serviço Nacional de Aprendizagem Rural
- SIPA Sistema Integrado de Produção Agropecuário
- UFPR Universidade Federal do Paraná
- UFRGS Universidade Federal do Rio Grande do Sul

CAPÍTULO I

1. INTRODUÇÃO

Sustentabilidade não é algo facilmente estipulado ou mensurado em sistemas agropecuários, pois não existem padrões bem definidos para cada empreendimento, além de parâmetros específicos que devam ser levados em consideração de acordo com cada situação estudada. Com o aumento da população e do consumo, o setor agropecuário está em evidência, pois cabe a ele fazer o melhor uso da tecnologia disponível para atender a demanda populacional e preservar recursos naturais para evitar o seu esgotamento. A intensificação via especialização na agricultura gera impactos negativos ao meio ambiente, sendo indesejável à sociedade (LEMAIRE et al., 2014). Tais impactos são exemplificados pela contaminação da água, aumento das concentrações atmosféricas de gases causadores do efeito estufa, erosão e desequilíbrio do solo, e perda de diversidade (FRANZLUEBBERS, et al., 2011).

Para avaliação de sustentabilidade de propriedades rurais, a FAO (Organização para a Alimentação e Agricultura das Nações Unidas) criou a metodologia SAFA (Avaliação de Sustentabilidade de Alimentos e Agricultura), construindo assim um quadro holístico (considerando a propriedade como um todo) para avaliar a sustentabilidade ao longo da cadeia de alimentos e de valor da agricultura. SAFA é uma referência global para avaliação de sustentabilidade, e aponta pontos fortes e vulnerabilidades dos sistemas de produção, que a partir de índices gerados resulta em um polígono de sustentabilidade (FAO, 2014).

Nos últimos anos, o Sistema Integrado de Produção Agropecuário (SIPA) foi reconhecido pela FAO como alternativa para intensificação sustentável do setor agropecuário, já que agrupa peculiaridades importantes para os futuros sistemas de produção de alimentos (CARVALHO et al., 2014). O SIPA é um dos pilares do projeto Produção Integrada em Sistemas Agropecuários (PISA), que foi institucionalizado pelo Ministério da Agricultura, Pecuária e Abastecimento (MAPA). O PISA tem como objetivo principal "promover o desenvolvimento agropecuário sustentável no âmbito da microbacia hidrográfica como unidade básica de planejamento, por meio de difusão de tecnologias sustentáveis e transformação do processo produtivo na busca da obtenção de alimentos seguros, com qualidade, agregação de valor, competitividade e geração de emprego e renda" (BRASIL, 2009).

Segundo a FAO, o consumo de carnes, leites e ovos mais que triplicou nos últimos 30 anos em países classificados como sendo de baixa e média renda, que somando-se ao aumento da população, à urbanização, aumento da renda e globalização, cria oportunidades de emprego (FAO, 2018a). Sendo o leite identificado como a *commoditie* agrícola mais valiosa, com produção mundial em 2013 de 770 bilhões de litros, o setor movimenta 328 bilhões de dólares, correspondendo a aproximadamente 6% do comércio ligado a agricultura (FAO, 2018a).

Nesse contexto, o Rio Grande do Sul é apresentado como modelo de nosso estudo, que busca propriedades rurais leiteiras mais sustentáveis, já que a produção de leite faz parte da rotina de pelo menos 494 dos 497 municípios presentes no Estado (EMATER/RS-ASCAR, 2019), classificado em terceiro lugar como maior produtor de leite em 2018 (ROCHA & CARVALHO, 2019) Dessa forma, esse projeto visa avaliar indicadores de sustentabilidade de propriedades rurais leiteiras, a partir da metodologia SAFA.

2. REVISÃO BIBLIOGRÁFICA

2.1. Serviços Ecossistêmicos e Sustentabilidade

O crescimento da população mundial, juntamente com a necessidade de alimentos requerida para tal, aciona preocupações relacionadas a demandas para o setor agropecuário e para a conservação de recursos naturais. Apesar da produtividade atual, uma em cada sete pessoas não consegue ter acesso à comida ou estão em estado de desnutrição, devido a um nível constante de pobreza e aumento dos preços de alimentos (FAO, 2009; Thurow & Kilman, 2009). Há estudos sugerindo que para a sobrevivência da futura população, a agricultura teria que dobrar sua produtividade. Para atender a demanda de crescimento populacional, deveríamos propor modificações no consumo de alimentos, aumentar o uso de bioenergia, além de preservar o meio ambiente (Foley et al., 2011).

Impactos ambientais ocasionados pela agricultura estão relacionados a sua expansão e intensificação. O primeiro acontece quando áreas agrícolas avançam tomando o lugar de ecossistemas naturais, enquanto a segunda acontece quando áreas agrícolas são manejadas a fim aumentar sua produtividade, principalmente por meio da utilização elevada de insumos (Foley et al., 2011).

É estimado que 11% da área da do nosso planeta é ocupada por lavouras, somando-se ainda aproximadamente 30% a mais de áreas utilizadas para pastagem (Raven & Wagner, 2021). A expansão da agricultura foi estimada em 80% na área tropical do globo, áreas para cultivo tomam o lugar de florestas tropicais, que são consideradas os maiores reservatórios de biodiversidade e serviços ecossistêmicos (Foley et al., 2007; Gibbs et al., 2010)

Os serviços ecossistêmicos devem ser considerados de suma importância para o equilíbrio e manutenção do ecossistema, pois representam o elo entre a funcionalidade da biodiversidade/ecossistema e o bem-estar humano (WHO, 2005). Tais serviços referem-se a todo e qualquer benefício que nos é entregue pela biodiversidade e pela estrutura e funcionalidade dos ecossistemas de pastagens, tais como produtos, recursos e meio ambiente, de forma que atendam a demanda para nossas vidas e bem-estar (Sala & Paruelo, 1997). Mesmo que a pastagens nos forneçam serviços ligados ao setor agropecuário (alimentos), devemos ter em mente que a partir dela também obtemos fibras, medicamentos, energia, além de outros produtos de valor econômico direto. Não menos importante para o nosso bem-estar, as pastagens fazem parte da manutenção do equilíbrio do nosso planeta, pois nos fornecem serviços de regulação do clima, ciclagem de nutrientes, controle da erosão, lazer, turismo, fazem parte da nossa cultura nacional juntamente com a riqueza de sua biodiversidade (Sala & Paruelo 1997; Havstad et al. 2007; Sala et al. 2017).

Dessa forma, elementos que constituem as pastagens atuam direta ou indiretamente na formação da estrutura e dinâmica do ecossistema interferindo, assim, nos produtos e serviços ecossistêmicos (Fig. 1) (Zhao et al., 2020).

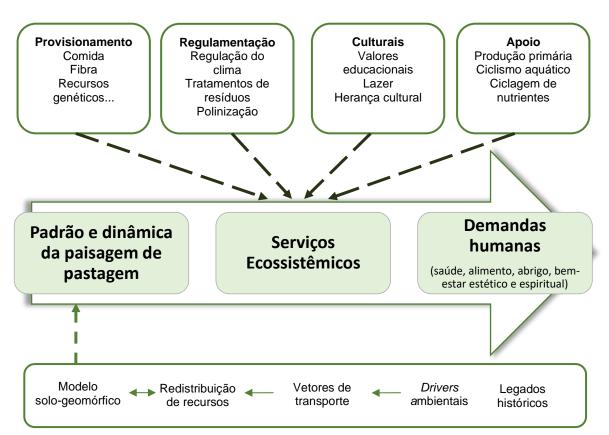


Figura 1. Principais serviços ecossistêmicos de pastagens e suas interações.

Figura 1 - Principais serviços ecossistêmicos de pastagens e suas interações com padrões e dinâmicas da paisagem e demandas da população. Adaptado de Zhao et al., 2020.

3. Sustentabilidade em Sistemas Agropecuários

Devido ao avanço e mudanças das tecnologias relacionadas aos sistemas de produção ao longo dos anos, é fundamental que tenhamos ferramentas metodológicas que possam ser utilizadas para a avaliação certeira dos processos implícitos e suas dinâmicas, facilitando assim o acompanhamento dos processos de intervenção tecnológica (Stark et al., 2016a). Tais processos de intervenção constituem um conjunto de tecnologias que, quando empregadas no sistema, podem ou não alterar positivamente a produção, que a longo prazo interferem em toda a dinâmica familiar do produtor. Dessa forma, se faz necessária uma análise prévia da metodologia a ser aplicada, comparando suas vantagens, desvantagens e modificações que possam acarretar o ambiente pretendido (Stark et al., 2016a).

Foram criadas diversas metodologias a fim de avaliar sistemas de produção, com diferentes abordagens, aplicações e objetivos. Stark et al. (2016b) citaram algumas, tais como: análise do ciclo de vida (ACV), análise de redes ecológicas (ANE) e eficiência energética integral (EMERGY), bem como a trajetória do sistema (Stark et al., 2016b).

Para que uma propriedade rural se torne sustentável ou avance seu nível de sustentabilidade, diversas ferramentas foram desenvolvidas para que tenhamos uma ampla visão a respeito do desenvolvimento de sustentabilidade dos sistemas agropecuários (Olde et al., 2016). Essas ferramentas, baseadas em indicadores, divergem de acordo com o setor (geográfico e setorial), grupo alvo (produtores, decisores de políticas), indicadores selecionados, formulação e tempo requerido para implementação (Binder et al., 2010; Marchand et al., 2014; Schader et al., 2014).

Visto que sistemas agropecuários têm suas complexidades e particularidades que devem ser analisadas para implantar e mensurar a sustentabilidade ao longo de sua cadeia de produção, foi possível encontrar na literatura outras ferramentas de avaliação de sustentabilidade baseada em indicadores. Essas ferramentas são geralmente constituídas de uma estrutura que possui três ou quatro níveis hierárquicos, que ainda pode divergir em sua terminologia (Fig. 2) (Olde et al., 2016).

No estudo realizado por Olde et al. (2016) foram comparadas outras ferramentas de avaliação de sustentabilidade a fim de obter um panorama dos

requisitos práticos de cada metodologia, procedimentos, bem como as complexidades que envolvem a aplicação de cada ferramenta (Olde et al., 2016). Dessa forma, ferramentas de avaliação de sustentabilidade auxiliam na tomada de decisões na propriedade, causando impactos significativos acerca do seu desenvolvimento sustentável (Le gal et al., 2011; Marchand et al., 2014).

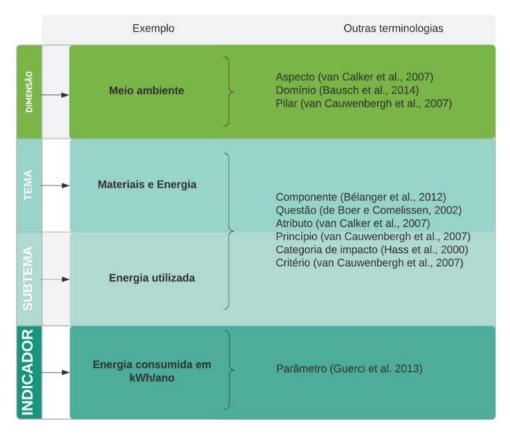


Figura 2. Níveis utilizados em ferramentas de avaliação de sustentabilidade.

Figura 2 - Níveis de avaliação de sustentabilidade baseados no SAFA, juntamente com outras terminologias desenvolvidas. Adaptado de Olde et al., 2016.

Para a criação de uma ferramenta de sustentabilidade, é preciso levar em conta o que significa ser sustentável, o que significa um determinado nível de sustentabilidade, quais indicadores devem ser utilizados em cada caso, como mensurar o nível de sustentabilidade, qual valor cada indicador terá e como eles serão atrelados (Gasparatos, 2010).

Atualmente existem distintas estruturas genéricas de avaliação, que surgiram devido a necessidade de governar fatores externos e internacionais,

bens públicos globais (clima, biodiversidade, estabilidade financeira, segurança alimentar, etc), somando ao avanço da globalização (Gasso, 2015). Contudo, para cumprir seu objetivo, essas estruturas buscam a padronização, credenciamento, avaliação de desempenho em relação à concorrentes, bem como entre regiões ou nações, além de conseguir abranger diversos usuários e situações distintas (Mineur, 2007; Ness et al., 2007; Van zeijl-rozema et al., 2011).

No contexto de avaliação de sustentabilidade, algumas indagações começam a surgir sobre o que é ser sustentável, de que forma, em qual escala, assim como quais os limites do sistema. Não obstante a avaliação, relações temporais também são levadas em consideração e levantam questões a respeito do período de tempo avaliado e seu nível de certeza. O fator social incorporado engloba quais processos? Quem está envolvido e como se dão as relações de troca quando se encontra objetivos diferentes? (Lélé & Norgaard, 1996; Briassoulis, 1999). Tais questões apresentadas não possuem uma resposta comum a todas as situações que forem avaliadas. Avaliar a sustentabilidade se torna uma ferramenta não somente empírica, mas também funcionará como normativa a fim de definir processos e objetivos para o desenvolvimento sustentável (Gasso, 2015).

As ferramentas de avaliação de sustentabilidade, quando aplicadas em propriedades rurais, geram resultados que podem ser utilizados para mensurar e monitorar práticas de gestão agrícola, não somente relacionadas à interação produto e consumidor, como também frente a questão de regulação e certificação em mercados de âmbito local e global (Olde et al., 2018). Relacionado ao agronegócio especificamente, algumas características são consideradas ações ambientalmente sustentáveis, tais como redução no consumo de água e energia, que resulta na diminuição do uso de insumos, bem como outras despesas para algumas empresas. Sendo relevante para a empresa, o produtor pode obter incentivos financeiros para implementação de práticas sustentáveis, além de colocar em pauta questões relacionadas à gestão ambiental ou bem-estar animal (Peterson et al., 2017).

Em "Toward sustainable agricultural systems in the 21st century" é considerado um sistema sustentável aquele que for capaz de seguir cumprindo seus objetivos diante de imprevistos que possam impactar a produção, podendo assim adaptar-se e evoluir. São quatro os objetivos utilizados como guias para

atingir a sustentabilidade planejada: (1) satisfazer as necessidades humanas de alimentos, fibras, rações, além de contribuir na demanda de biocombustíveis; (2) melhorar a qualidade do meio ambiente e a base de recursos; (3) ser capaz de sustentar a viabilidade da agricultura economicamente; (4) melhorar a qualidade de vida de produtores rurais, trabalhadores agrícolas, bem como a sociedade. Além de ser capaz de se manter, sendo produtivo o suficiente, a produção deve fazer uso dos recursos necessários de forma eficiente, equilibrando os quatro objetivos citados anteriormente. Dessa forma, na busca desses objetivos, pode haver compensações ou sinergias que quando entrelaçadas, direcionam a sustentabilidade (Fig 3) (NRC, 2010).

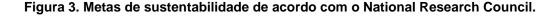




Figura 3 - Convergência de metas de sustentabilidade para atingir seu maior nível. Adaptado de (National Research Council, 2010).

4. Avaliação de Sustentabilidade de Alimentos e Agricultura (SAFA)

Tendo em vista as considerações anteriores, a sustentabilidade se tornou tema recorrente na sociedade atual, sendo a base dos Objetivos de Desenvolvimento Sustentável (ODS), que foram adotados por todos os Estados Membros das Nações Unidas no ano de 2015, na construção da Agenda 2030 (UN, 2012). Caracterizam-se como a principal conexão entre seres humanos e o planeta, alimentos e agricultura (FAO, 2018b). A finalidade do desenvolvimento sustentável é melhorar a qualidade de vida da população, sem a necessidade de ultrapassar os limites de exploração de recursos naturais fornecidos pelo meio ambiente (Merico, 1997). Para alcançar um desenvolvimento sustentável no setor agropecuário, estratégias estão sendo pensadas, analisadas e postas em prática, com bases mais ambientalistas, pela necessidade de mudar o modelo dominante de produção agrícola (Altieri & Nicholls, 2002). Para que isso aconteça, a agricultura deve ser produtiva o suficiente, economicamente viável, além de preservar traços culturais e sociais, sendo aceitável e ecologicamente apropriada (Sarandón, 2002). Portanto, uma agricultura sustentável preserva a biodiversidade, melhora os recursos do solo, protege ambientes aquáticos, entrega alimentos saudáveis e de qualidade, reduz a necessidade de uso de insumos, deixando o produtor mais livre de mercados externos, além de se tornar uma fonte de renda confiável para os agricultores (Zaldivar, 2006).

Uma das estratégias elaboradas para mensurar níveis de sustentabilidade é a ferramenta Avaliação de Sustentabilidade de Alimentos e Agricultura (SAFA) desenvolvida pela Organização das Nações Unidas para Alimentação e Agricultura (FAO). Foi desenvolvida para avaliar o impacto de operações alimentares e da agricultura no meio ambiente e nas pessoas. As diretrizes da SAFA possuem a visão orientadora de que os sistemas alimentares e agrícolas são caracterizados por quatro dimensões de sustentabilidade: boa governança, integridade ambiental, resiliência econômica e bem-estar social (FAO, 2014).

A FAO define desenvolvimento sustentável como:

"Gestão e conservação da base de recursos naturais, e a orientação de tecnologias e mudança institucional de forma a garantir a obtenção e continuidade satisfatória das necessidades humanas para as gerações presentes e futuras. Tal desenvolvimento sustentável (nos setores da agricultura, silvicultura e pesca) conserva terra, água, recursos vegetais e animais, é ambientalmente não-degradante, tecnicamente apropriado, economicamente viável e socialmente aceitável" (FAO COUNCIL, 1989).

Portanto, SAFA é um quadro de referência global holístico, utilizado para avaliar a sustentabilidade por toda a extensão das cadeias de valor da agricultura, silvicultura e pesca. Constitui, assim, uma referência capaz de definir elementos de sustentabilidade, com estrutura consistente para avaliar sinergias e antagonismos entre as dimensões de sustentabilidade, possuindo níveis aninhados, a fim de aumentar a parcimônia entre todos os níveis (Fig. 4) (FAO, 2014).

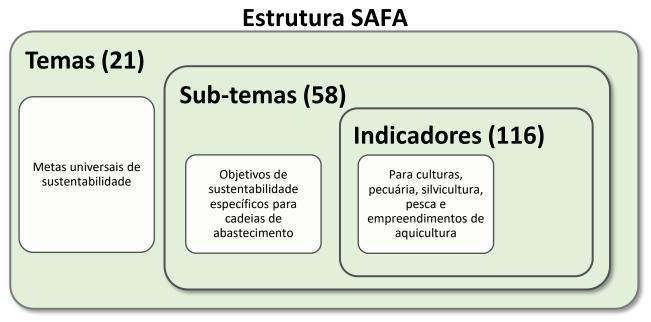


Figura 4. Estrutura da ferramenta SAFA.

Figura 4 - Estrutura SAFA com seus níveis e possíveis aplicabilidades.

5. Sistemas Integrados de Produção Agropecuária - SIPA

Sistemas Integrados de Produção Agropecuária (SIPA), são constituídos como alternativas a fim de atingir as metas de produção de alimentos, mas levando em consideração a sustentabilidade do sistema. Para a consolidação de um SIPA, é necessário um conhecimento multidisciplinar para a integração adequada dos componentes envolvidos na produção, para que as relações sinérgicas sejam potencializadas e gerem resultados sociais, econômicos e ambientais (Carvalho et al., 2014).

Cientificamente, os SIPA são definidos como sistemas que exploram e potencializam sinergias e propriedades emergentes, que são resultantes de interações entre os componentes solo-planta-animal-atmosfera, que fazem parte tanto da produção agrícola, quanto da pecuária (Moraes et al., 2014).

No Brasil, o SIPA está associado ao manejo de rotação de cultivos e pastagens e alocação de ruminantes em pastejo direto, ainda estando conectado a recuperação de pastagens degradadas (Carvalho et al., 2014). Nesse contexto,

esse sistema se torna interessante, pois produtores rurais enfrentam dificuldades em relação ao manejo eficiente e adequado das pastagens. Pois a produção de leite em sistemas a base de pastagem permite um aumento na renda dos produtores a partir da redução dos custos de produção (Dillon et al., 2005) devido a utilização das pastagens como principal fonte de alimento do rebanho. Mas ainda, caso o sistema leiteiro seja baseado na utilização de pastagens, acreditase que se alcance um maior potencial para aumento da sustentabilidade ambiental pelo uso otimizado dos recursos (Capper et al., 2009).

No âmbito social, os SIPA auxiliam na sucessão familiar e integração social devido ao aumento da geração de emprego e da renda provinda do trabalho rural, juntamente com a ampliação da oferta de alimentos de qualidade, maior oferta de mão de obra, bem como especialização e aumento da qualidade de vida do produtor rural e de sua família, dentro dos padrões de sustentabilidade do sistema (Balbino et al., 2011). Dessa forma, o aumento da produtividade e a sustentabilidade do sistema não podem estar em direções opostas no planejamento rural, mas sim estarem lado a lado buscando maior eficiência e reduzindo impactos negativos ao meio ambiente (Godfray et al., 2010).

6. Produção Integrada de Sistemas Agropecuários – PISA

O programa PISA (Produção Integrada de Sistemas Agropecuários) foi institucionalizado em 2007 pelo Ministério da Agricultura, Pecuária e Abastecimento (MAPA), em conjunto com as Universidades Federais do Paraná (UFPR) e do Rio Grande do Sul (UFRGS). Desde 2008 o projeto é realizado no Sul do Brasil e, no Rio Grande do Sul, é conduzido pela parceria SEBRAE / SENAR / FARSUL desde 2011 por meio de ações do Programa Juntos para Competir.

O PISA tem como objetivo principal é disseminar a tecnologia necessária à adaptação do processo produtivo das propriedades rurais, em direção a uma produção mais sustentável de alimentos seguros e de qualidade, além de reduzir os custos de produção e aumentar o retorno econômico da propriedade (Brasil, 2009). A base do PISA é o Sistema Integrado de Produção Agropecuária (SIPA), que teve sua qualidade reconhecida pela FAO (Carvalho et al., 2014). Os SIPA estão representados no cenário internacional em 25 milhões de km², ocupando

aproximadamente 50% da produção de alimentos no mundo (Bell & Moeere, 2012). A distribuição dessa produção corresponde a 65% de bovinos, 75% de leite e 55% de cordeiros presentes em países em desenvolvimento (Herrero et al., 2010). Assim, é possível observar que o Sistema possui forte representação no cenário mundial, se fazendo indispensável em questões de segurança alimentar (Eloy et al, 2020). Além disso, outras tecnologias de boas práticas na agricultura também são adotadas pelo PISA, tais como o plantio direto, a rotação de culturas e sua diversificação, o pastoreio Rotatínuo, entre outros (Eloy et al, 2020).

De acordo com Lemaire et al. (2011), o manejo da pastagem é o fator principal para o equilíbrio do ecossistema pastoril (Lemaire el al., 2011). Para obter maior sucesso na taxa de ingestão dos animais, de forma a potencializar a produtividade, a altura de entrada e saída, juntamente com a proporção de pastejo consumida pelos animais, irão determinar a excelência do sistema (Mezzalira et al., 2011). Nesse contexto, o PISA tem como sua principal ferramenta, o pastoreio Rotatínuo, que baseia-se na resposta comportamental do animal, frente à estrutura de pasto, utilizando a altura ideal do pasto pré-pastejo, bem como a intensidade de desfolha, para potencializar a ingestão de forragem por unidade de tempo de pastejo (Schons et al., 2021).

7. Características da Produção Leiteira no Sul do Brasil

De acordo com a FAO (2010), aproximadamente 150 milhões de famílias agrícolas, o correspondente a cerca de 750 milhões pessoas atuam na cadeia produtiva do leite, ocupando em sua maioria países que estão em desenvolvimento (FAO, 2010). Sendo assim, é preciso buscar alternativas que, a longo prazo, assegurem a segurança alimentar e o crescimento econômico do setor pecuário, englobando a pecuária de leite, buscando aumentar a eficiência da utilização dos recursos (FAO, 2010). A produção leiteira é uma importante atividade para o Brasil, tanto no âmbito econômico quando social, gerando renda regular a pequenos produtores, contribuindo para sua manutenção do campo (Matte júnior & Jung, 2017). Em 2013, o país produziu aproximadamente 24 bilhões de litros de leite, resultando em um aumento 31% em sua produção, quando comparado à década de 2000 (IBGE, 2018). Contudo, a demanda do

produto pode fazer com que a produção de leite aumente em até 58% até 2050 (Gaitán et al., 2016; Rojas-downing et al., 2017).

O Brasil produziu 33 milhões de toneladas de leite em 2018, ocupando o quarto lugar dentre maiores produtores mundiais (Zoccal, 2020). A região Sul do Brasil é a maior produtora de leite do país (Costa et al., 2018). Em 2018, o Estado do Rio Grande do Sul produziu 4.242.293 litros de leite, se enquadrando como terceiro maior produtor de leite (IBGE, 2018). No RS, a produção de leite é caracterizada por ser de agricultura familiar, com propriedades de em média 18,3 hectares, com sistemas de produção à base de pasto (94,5%), semiconfinamento (3,7%) e confinamento total (1,8%) (EMATER/RS-ASCAR, 2019). A produtividade das propriedades que comercializam leite cru para indústrias e cooperativas, atingiu em 2019, 213 litros de leite/dia, produzindo em média 13,90 litros de leite/vaca/dia.(EMATER/RS-ASCAR, 2019). A pecuária leiteira é tradicionalmente caracterizada pela alimentação do gado baseada em silagem e concentrado, além da pastagem. Apenas 2.4% da produção total de leite do país é realizada a partir de um sistema de confinamento (intensivo) (Ruviaro et al., 2020).

No Rio Grande do Sul, a produção de leite está presente de alguma forma em 99,4% dos municípios, englobando principalmente produtores que atuam na agricultura familiar (EMATER/RS-ASCAR, 2019). Composta principalmente de produtores de pequena escala de produção, o rebanho leiteiro é alimentado principalmente com silagem + concentrado de milho e, pastagens temperadas anuais (Lolium mutiflorum e Avena strigosa) ou pastagens tropicais (Sorghum bicolor, Pennisetum glaucum e Cynodon spp.) (Carvalho, 2013). São sistemas considerados de baixa sustentabilidade, principalmente devido ao uso excessivo de insumos (Beukes et al., 2012; Foote et al., 2015; Macdonald et al., 2017). O PISA procura reverter a baixa sustentabilidade do sistema, pois uma das principais ferramentas do projeto é a implementação do pastoreio Rotatínuo, o qual se baseia no manejo da estrutura ideal do pasto, otimizando a ingestão de matéria seca e nutrientes, minimizando o tempo de pastejo e a necessidade de suplementação. Além de ser eficiente na produção de pasto (Schons et al., 2021), também promove a redução de impactos ambientais (redução da intensidade CH4 , redução da intensidade de produção) (Savian et al., 2021).

Levando em consideração o tema em questão, essa Dissertação tem como objetivo analisar indicadores de sustentabilidade em propriedades rurais leiteiras, integrantes do programa Produção Integrada de Sistemas Agropecuários (PISA) Missões, a partir do uso da ferramenta SAFA. Por conseguinte, espera-se analisar as ações de intervenção tecnológica do programa PISA na implementação de estratégias viáveis que aumentem a sustentabilidade de tais propriedades, além de buscar possíveis padrões de sustentabilidade presentes.

8. HIPÓTESES E OBJETIVOS

A hipótese deste estudo é:

Ao final do programa PISA, as propriedades participantes, são sustentáveis, de acordo com a ferramenta SAFA.

O objetivo foi:

Avaliar indicadores das quatro dimensões de sustentabilidade pela ferramenta SAFA, aplicada em propriedades leiteiras participantes do projeto PISA ao final de três anos de atuação.

CAPÍTULO II

Article

9. ARE SMALLHOLDER DAIRY FARMS SUSTAINABLE? A CASE STUDY FROM SOUTHERN BRAZIL

Luísa Cardoso de Mello¹, Lidiane Raquel Eloy¹, Rubia Dominschek¹, Carolina Bremm² and Paulo César de Faccio Carvalho¹

¹ Grazing Ecology Research Group, Federal University of Rio Grande do Sul, Av. Bento Gonçalves, 7712 Porto Alegre, RS 91540-000, Brazil 4

² Department of Agricultural Diagnosis and Research, Secretary of Agriculture, Livestock and Irrigation of Rio Grande Do Sul, Rua Gonçalves Dias 570, Porto Alegre, Rio Grande do Sul 90130060, Brazil

Received: date; Accepted: date; Published: date

Abstract

The growth of the world population and the demand for food is a subject that directly relates the agricultural sector and the conservation of natural resources. The PISA program consists of a methodology that aimed at sustainable intensification of agricultural systems. In this sense, this study aimed to carry out a sustainability assessment, according to the *Sustainability Assessment of Food and Agriculture Systems* – SAFA/FAO, on farms from one of the PISA's projects in State of Rio Grande do Sul, the PISA Missões project. Interviews with the 100-question survey from the SAFA SmallHolders App were performed in 65 dairy farms at the end of the PISA Missões project, and data were compiled to calculate sustainability index for each theme within the four dimensions established in SAFA. All 21 themes reached the "Best" level of sustainability on the SAFA scale. It indicates that the blend of technical pillars of PISA, such as the holistic view of the small farm, adoption of Rotatinous stocking as a concept of grazing management, conservationist soil management practices, efficient and rational use of inputs and energy, animal welfare, as well as financial management, are capable of enhance a sustainable dairy production system.

Keywords: rural advisory services; family farming; sustainable development; dairy production; sustainability assessment.

9.1. Introduction

With the increase in population and consumption, the agricultural sector stands out, being responsible for the best use of available technology to meet the population's demand and preserve natural resources to avoid depletion. There are studies suggesting that for the future population to survive, agriculture would have to double its productivity [1–6]. The intensification via specialization in agriculture generates negative impacts on the environment (e.g., water contamination, increased atmospheric concentrations of greenhouse gases, erosion and soil imbalance, and loss of diversity [7], being undesirable to society [8]. Thus, sustainability has become a trend topic, being the basis of the Sustainable Development Goals (SDGs), a set of actions that design a path to achieve human well-being, together with the sustainability of the environment [9–11].

Due to the advances and changes in technologies related to agriculture systems over the years, methodological tools are essential to accurate assess implicit processes and their dynamics, thus facilitating the monitoring of technological intervention processes [12]. Such intervention processes constitute a set of technologies that, when used in the system, may or may not positively

30

impact production, which in the short-term interfere with the entire family dynamics of the farmer [13]. Recently, the Integrated crop-livestock systems (ICLS) has been recognized by FAO as an alternative for sustainable intensification of the agricultural sector, since it presents important characteristics (e.g. nutrient cycling, soil improvement, reduction of production costs, sustaining high levels of productivity, providing ecosystem services) for future food production systems [14]. ICLS is one of the pillars of the (Produção Integrada de Sistemas Agropecuários-PISA), which was institutionalized by the Ministry of Agriculture, Cattle and Food Supply (MAPA) in 2007. The PISA initiative aims to promote sustainable agricultural development in general [15], and in Southern Brazil, in the State of Rio Grande do Sul, it is related the dairy sector.

Brazil is the 5th largest milk producer in the world, accounting for 33,954 thousand tons in 2020 [16]. July 2020, the agricultural sector increased by 1.26%, with accumulated growth of 6.75% in the period from January to July. All other segments (inputs, primary sector, agri-services) increased in gross domestic product, except the sector of agroindustry, which closed the accumulated until July with 0.37%, corresponding to the segment most affected by the Covid-19 pandemic [17]. In 2018, Rio Grande do Sul (RS) was the second in the ranking of milk production among Brazilian states. Its production increased by 21.8% in 10 years, from 3,315 to 4,242 million liters [18]. In 2020, RS was the third among the largest industrial producers in the country, with 4.27 billion liters/year, with an average productivity of 3.76 thousand liters/cow/year [19]. However, dairy cattle farming is still unsustainable, due to the increased use of inputs in animal feeding and crop farming, such as concentrates and nitrogen fertilizers [20–22]. Thus, sound pasture management that enhance the use of forage gathered by dairy cows grazing pastures is considered a way forward sustainability [23,24] by improving land use, in addition to mitigating environmental impacts in dairy systems [23,24].

Although there are some productive practices that contribute to sustainability (organic agriculture, crop-livestock integration, moderate grazing, integrated low-confine swine systems, perennial agriculture), further studies are still needed to build a well-established scientific, which together with the necessary data, will improve the sustainability of the agricultural system [25]. There are a few specific parameters that must be taken into account according to each situation studied. One of the strategies designed to measure levels of sustainability is the Food and Agriculture Sustainability Assessment (SAFA) tool developed by the Food and Agriculture Organization (FAO) of the United Nations. It was created to assess the impact of food operations and agriculture on the environment and people. SAFA's guidelines have the guiding/oriented view that food and agricultural systems are characterized by four dimensions of sustainability: good governance, environmental integrity, economic resilience and social well-being [26]. Therefore, SAFA is a holistic global reference framework, used to assess sustainability across the entire value chain of agriculture, forestry and fisheries. Thus, it constitutes a reference capable of defining elements of sustainability, with a consistent structure to assess synergies and antagonisms between the dimensions of sustainability, having nested levels, in order to increase parsimony among all levels [26]. Considering the importance of the dairy sector, this study aimed to analyze sustainability indicators for dairy farms that participated of the PISA Missões project, based on SAFA SmallHolders App methodology. Thus, the sustainability assessment was carried out to validate the technological intervention actions of the PISA project, in the implementation of viable strategies that promote the sustainability of milk production.

9.2. Materials and Methods

9.2.1. Integrated Production in Agricultural Systems (PISA)

The Integrated Production in Agricultural Systems Program initiative, referred to as PISA, is a concept for sustainable production developed and institutionalized in 2007 by the Brazilian Ministry of Agriculture, Livestock and Food Supply (MAPA) under the technical coordination of the Federal University of Paraná (UFPR) and the Federal University of Rio Grande do Sul (UFRGS).

PISA aims to promote the development of sustainable agricultural systems, based on the diffusion of sustainable technologies and improvements in the production processes, aiming at the production of safe, quality food, adding value, promoting competitiveness and income generation in the farm [15].

Since 2012, PISA has been executed/operated as an agricultural extension initiative in the South Region of Brazil. In the State of Rio Grande do Sul, under the guidance and articulation of the Federal University of Rio Grande do Sul (UFRGS), it is performed by a public-private partnership, comprising the Brazilian Micro and Small Business Support Service (SEBRAE), National Rural Apprenticeship Service (SENAR) and Agriculture Federation of Rio Grande do Sul (FARSUL), as part of the *Juntos Para Competir* Program.

9.2.1.1. How the PISA group is formed

For the initialization of the project, network structures are constituted for the implementation and execution of actions, these are: Technical Management Committee (TMC), Executing Entity (rural advisory services) and claimants (producers). TMC counts on the participation of government agencies, private institutions (SEBRAE-RS, SENAR-RS e FARSUL-RS), associations, representatives of the civil community, adding representatives from UFRGS and Federal University of Paraná (UFPR). This committee conducts the survey of local demands, technologies and resources available in the region.

9.2.1.2. Project participating farms

Local actors, such as municipal departments, Technical Assistance and Rural Extension Companies (EMATER), rural union or associations, indicate/invite producers to take part on a project. The incentive for the participation of producers occurs through meetings, in which the proposal and the PISA methodology are proposed, as well as the results obtained in other places where it was implemented, in order to stimulate voluntary candidacy in the project.

9.2.1.3. Technological Diffusion Unit (UDT) and Productive Units (UPs)

In the PISA project the participating farms are divided into two groups: technological diffusion units (UDT) and productive units (UPs). The UDT constitutes a model unit to share the methodology and tools to all PISA farms from a local group, where the farmer is willing to host meetings, trainings, and exchanges of experiences. In the UDT, then, the project's progress is monitored, regarding alternative actions or peculiarities, as well as the impact of the implementation of the technologies and tools implemented in the farms. The UPs are constituted as participating units, in which actions can be replicated, but always according to the specific situation of each farmer. In this way, UDTs are provided with monthly agricultural and financial advisory services, while UP's from 45 to 60 days, over the 3 years of the project's duration.

9.2.1.4. Executing Entity (ATER)

Based on TMC's initiative, executing entities provide technical assistance services that are defined through integrated training actions with producers. Equipped with technical and operational training consistent with PISA concepts and tools, as agricultural and financial advisory services, perform actions covering a systematic view of the farm, being able to dialogue and establish a good relationship with the producer [27].

9.2.2. Characterization of dairy farms in RS

According to the Socioeconomic Report of the Milk Production Chain in RS, prepared by EMATER/RS in 2019, milk production is somehow present in a total of 152,489 farms, in 494 of the 497 municipalities [28]. In 457 municipalities (91.95%) producers were identified who sell raw milk to industries, cooperatives or cheese makers, or even to producers who process milk in their own legalized agribusiness, [28].

The annual production of milk by producers who sell raw milk to industries or cooperatives corresponds to 91.86% liters of milk, comprising 90.95% of the municipalities. Producers who sell raw milk as a formal activity (88.76%), produce up to 500L of milk per day. These producers account for 81.94% in formal activity, with 33.10% linked to industries, cooperatives or cheese makers, and 0.12% process milk in their own agro-industry. The farms have an average of 18 dairy cows in total each and, of the total of 50,664 producers, 94.5% adopt a pasture-based system and 97.5% are classified as family farmers [28], thus inserting itself in the context of the PISA Project.

9.2.3. Description of the PISA Missões Project

The PISA Missões Project was executed in the State of RS, Brazil, from 2015 to 2018, assisting farms where the main activity was milk production. The project served the municipalities of Campinas das Missões, São Miguel das Missões and São Pedro do Butiá, with groups of 30, 18 and 17 farmers, respectively, accounting for a total of 65 supported farms. Thus, dairy farms have, on average, of 37.4 ± 29.0 ha, and an area ranging from 5.0 to 550.0 ha, and 77% of the farms had up to 50 ha.

In 2010, Campina das Missões had a total population of 6,117 inhabitants, in an area of 225.76 km², of which 3,292 correspond to the rural population, representing 64.23% of the total. 1,223 family farming establishments were registered, with 3,374 people working in the agricultural sector in this field [29]. São Miguel das Missões registered in 2010 a total population of 7,421 inhabitants, of which 3,694 corresponded to the rural population, 965 family farming establishments, with 2,644 personnel working. São Pedro do Butiá, in 2010, registered a total of 2,873 inhabitants, with 1,664 corresponding to the rural population, in addition to 482 family farming establishments and 1,254 people working in this branch [30]. According to Köppen (1918), the three municipalities have a climate classified as Cfa, and an average annual temperature between 19°C and 20°C and a rainfall index between 1700mm and 1800mm. Campina das Missões presents a Nitisols soil type, while São Pedro do Butiá and São Miguel das Missões have soil type Oxisols [31–33].

9.2.4. Sustainability assessment of dairy farms from PISA Missões Project

The dairy farms participating in the PISA Missões Project were subjected to evaluation at the end of the project, after three years of technological intervention. The present research adopts as a sustainability assessment methodology - the Sustainability Assessment of Food and Agriculture Systems (SAFA) Smallholders App. The SAFA use the criteria based on the dimensions of sustainability, with the objective of evaluating the sustainability and effectiveness of the project.

9.4.2. Description of SAFA Smallholders App

The SAFA Smallholders App (version 2.0) was meant to be a free, easy-to-use, open-source software offered by FAO to implement the SAFA Guidelines (version 3.0) indicated for the assessment of the sustainability of small-scale properties focused on requirements of subsistence or commercialization agricultural crops or livestock. This methodology for sustainability

assessment consist in a 100-question survey, that answer to 44 sustainability indicators, distributed in 21 themes and 4 dimensions of sustainability [34].

9.4.3. Sustainability assessment on farm

The questions in the SAFA Smallholders App were translated into Portuguese, and organized in an Excel spreadsheet for data collection and further data analysis. For the purpose of standardizing the understanding of the situation of the property, and in order not to create a bias in the interview, previous training of interviewers was carried out on a pilot farm. Then, three interviewers went to the field to collect the data, randomly distributed in the 65 farms visited. These interviewers were professionals from the field of agricultural sciences, familiar with technical terms and dairy farming, which facilitated the communication with the farmer. Farmers were contacted by phone to schedule the interviews.

9.4.4. Data Management

Each farmer had his/her answer sheet. For each answer, a score was assigned according to the sustainability performance - good (green), limited (yellow), unacceptable (red) - indicated in the guidelines proposed by the SAFA app tool. Afterwards, the results were transformed in indexes, where the colors red, yellow and green were attributed the values 1, 3 and 5 respectively. Then, data from all producers were compiled and an average index was calculated from the result of that compilation. The index, ranging from 1 to 5, was next used to evaluate the sustainability in the farms as follows: 1- unacceptable (red), 2 - limited (orange), 3 - moderate (yellow), 4 - good (light green), 5 - best (dark green). From the indexes of the questions, the mean indexes of the 21 themes within the 4 dimensions of sustainability were calculated in order to generate the sustainability polygon.

9.3. Results

The average sustainability index, which considers the result compiled from all PISA Missões dairy farms project, reached the "Best" level for all 21 themes, distributed in the 4 dimensions of sustainability (Figure 1). In the sequence, the results for each dimension of sustainability will be presented, in addition to presenting the index for each theme (Table 2).

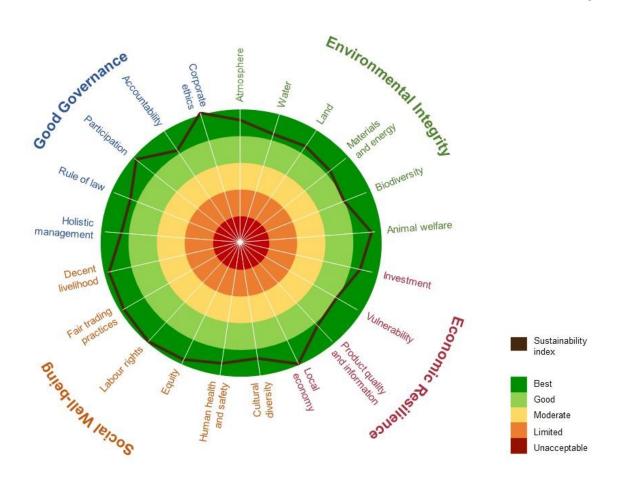


Figure 1. SAFA sustainability chart of the index of all compiled dairy farms.

Table 2. Sustainability dimensions and themes according to the SAFA Smallholders App, along
with information analyzed from the PISA Missões project.

Theme	Analyzed PISA information	Sustainability		
		indicator		
SUSTAINABILITY DIMENSION: GOOD GOVERNANCE				
Corporate Ethics	Understanding and engagement of sustainable			
	practices, together with values and goals of the	5.00		
	PISA project.			
Holistic Management	Production risk minimization plan.	4.42		
Participation	Join associations and farmers organizations.	4.92		
Accountability	Perform records of rural property production	4.11		
processes.				
Rule of Law	Regulate the right of ownership of rural property.	4.33		
SUSTAINABILITY DIMENSION: ENVIRONMENTAL INTEGRITY				
Atmosphere	Minimize air pollution.	4.01		
Water	Water conservation actions.	4.18		
Land	Soil management for conservation.	4.30		
Biodiversity	Biodiversity conservation actions.	4.15		
Materials & Energy	Better use of energy and recycling materials.	4.25		
Animal Welfare	Provide animal welfare conditions.	4.88		

SU	STAINABILITY DIMENSION: ECONOMIC RESILIENCE			
Investment	The development of sustainable practices, reflected	4.56		
	in the local and regional community.	1.00		
Vulnerability	Adding value to the product while maintaining			
	productivity levels.	4.12		
Product Quality and	Prioritize product food safety avoiding the use of	4.20		
Information	pesticides.	4.20		
Local Economy	Collaboration with the local economy.	5.00		
SUSTAINABILITY DIMENSION: SOCIAL WELBEING				
Decent Livelihood	Increase social welfare.	4.99		
Fair Tranding	Understanding your product's supply and demand	4.95		
Practices	Understanding your product's supply and demand.			
Labour Rights	Regulation of their workers.	4.88		
Equity	Gender equality in decision-making.	4.47		
Human Health &	A doguato working conditions	4.52		
Safety	Adequate working conditions.			
Cultural Diversity	Adequate nutrition and little traditional and	4.75		
	cultural knowledge.			

9.3.1. Good Governance

The dairy farms have reached the "best" level of sustainability. In the "*Corporate Ethics*" theme, 100% of farmer, as well as everyone on their farms, understood the values and goals of the PISA Project. "*Participation*" theme, 98% of farmers participate in an organization, enabling greater access to market information, prices, and services, helping to add value to the dairy farm. All these farmers believe that being part of this group adds value to their farm. When considering the conflict resolution indicator, most farmers (94%) are able to solve problems peacefully, if they occur, with input suppliers, workers, buyers, etc.

As an expressive result, 63% of farmers kept records of the production processes of their farms, contributing to "*Accountability*". This theme includes the frequency and detail that farmers keep records of the productive processes on the farm, such as information on planting and harvesting, use of inputs, animal health control, among others.

Most farms (98%) were able to adopt a farm management plan, as an action to be implemented from the "*Holistic Management*". Thus, ensuring long-term production and the resilience of the production system. 57% of producers reported that the plan was successful and 69% of the plans include more than three elements of the SAFA App, such as finance, soil fertility, environmental management, health and safety, quality, as well as forage planning, pasture management, animal production and nutrition plan, which are well-worked points in the PISA Project.

The theme *"Rule of Law"* is composed of three questions: legitimacy, tenure rights and tenure constraints. Thus, relating to milk - the main product marketed by PISA producers - we identify its sale is carried out within a quality standard, regulated by federal laws and its quality is often verified by buyers, ensuring the legal compliance of the product.

9.3.2. Environmental Integrity

In general, the dairy farms that reached the "best" level of sustainability, performed two soil improvement practices ("*Atmosphere" and "Land*") - cover crops and crop rotation, while the rest did not perform crop rotation. Besides, in relation to the two themes mentioned above, 86% of dairy farms used no-tillage as their main cultivation method, and 14% performed minimum tillage. A combination of natural and synthetic fertilizers was performed by 98% of dairy farms and in the

recommended dosage. Within the "Land" theme, at least two methods for land conservation and rehabilitation practices were performed, such as maintenance of permanent soil cover, terracing or level planting. In addition, in all farms the native area was conserved ("Land" and "Biodiversity").

Related to the theme "*Atmosphere*", all farmers reported that 20% or more of the area of their farms is covered by trees and, during the project, the number of trees on the farms has not changed. Complementing that only 17% of the farmers manage the manure by means of a composting system or biodigester, the rest applied directly to the cultivation areas, or left on the pasture. None of the producers use burning as a management tool ("*Biodiversity*" and "*Atmosphere*").

For the genetic conservation of seeds and breeds, locally adapted species are used, however 51% of farmers stated that they depend totally on external sources for such acquisitions, included in the theme "*Biodiversity*". The farming system is composed of 70% of farms that have a diversified production system with more than four crops and/or livestock creations. Among the farms included in the project, 85% maintain permanent set-aside areas, rehabilitated or restored natural areas and, 15% or have buffer zones. The use of synthetic pesticides was carried out properly, according to the specific crop and / or pest, following the manufacturer's recommendations ("*Biodiversity" and "Product quality and information"*)

Related to the *"Water"* theme, the use of synthetic pesticides identified in 85% of the farms was in accordance with the recommendations for water conservation practices. The adoption of practices with potential for water pollution has not been identified in any dairy farms.

A better use of energy and inputs were noticed as the reuse of residues from cultivation, processing and organic matter, recycling of materials, determining greater care with the equipment of the property, as a practice related to the theme *"Materials and Energy"*. Over 60% of farmers applied fertilizers based on recommendations according to soil analysis and crops requirements. In all farms, plastic containers and bags were properly sent for recycling or were reused. Although not implemented in most farms, efforts have been made to reduce the consumption of electricity. The farms do not have *"renewable energy sources"*, but in Brazil the main energy matrix is hydroelectric, therefore considered a clean source. When used, the main source of wood or charcoal for energy is through natural managed forest with limited extraction, managed plantations or planted woodlots, and tree pruning. Preventive measures are taken, however in a lesser or greater extend, since 63% farms presented crop losses from 10 to 30% during the last year.

Related to the "*Animal Welfare*" theme, the animals were total free from hunger, thirst, discomfort, pain or any disease or anguish, according to the five freedoms of animals. The animals had access to quality veterinary care when needed, and farmers were able to follow treatment recommendations of the animals on the farm itself.

9.3.3. Economic Resilience

Greater care was taken with the financial management of the property, estimating expenses with inputs, fertilizers, pesticides, seeds, animal feed and veterinary care, which started with the field advisors, contributing to better results within the "Investment" theme. Besides, at the end of the three years of the project, 65% of the producers reported that the revenues were greater than the costs, contributing to the result of the index. Still related to the theme "Investment", the farmers participate within the community, thus contributing to their development through the exchange of knowledge, skills and abilities, or simply through the supply of their product.

Farmers became safer and more aware of their financial situation, which helped them in farm management and decision making, affecting the theme "*Vulnerability*". The vast majority of PISA properties sell more than two or three products. More than three options or locations for marketing the products enable consistent relationship with the main buyers. In this way, farmers have the power to choose where to sell their products. The financial health of the dairy farm influences the farmers' capacity to form a financial reserve, interconnecting the theme "*Vulnerability*" to "*Investment*". In addition, 66% of the farms had crop-related insurance, 74% had

a risk reduction plan in case of crop loss and 55% implemented measures on the farm to reduce the risk of climatic variability

In terms of "Product quality and information", 95% of dairy farms produce crops, animals or products that meet or are certified by a standard. Some of the farms (40% - 80%) have the main products sold as certified. Most of the pesticides used in the farms are not classified as red labels, and farmers follow the recommended dosage and safety instructions. All farmers carry out measures (hygiene, adequate storage, classification), to maintain the high quality of their products and cultivation, as well as receive technical quality checks. In addition, most farms manufacture products within some standard of commercialization or certification (between 40 and 80% of the products).

9.3.4. Social Well-Being

In relation to the theme "*Decent Livelihood*", rural farmers reported positive impacts on their lives, which include healthy eating, safe housing, time available for the family to be together, to maintain a healthy relationship, to have time for leisure. In addition, farmers participated in training/courses, such as good agricultural practices or product processing, information management and records, as well as activities to support commercialization, contributing to the capacity development indicator.

Regarding the *"Human Health and Safety"* theme, vulnerable groups or untrained personnel do not apply pesticides on PISA farms, and for the application of such products, most farmers (80%) use PPE (Personal Protective Equipment). No occupational accidents requiring medical attention have been reported in the past year. Medical treatment is free or cheap, accessible to farmers and their families.

In the topic *"Fair Trading Practices"*, a good understanding by farmers of the pricing of their products was identified, coupled with knowledge of market information, such as supply and demand and price fluctuations.

Decision-making in the farm and in the production system as a whole was carried out on all property jointly by men and women, respecting gender equality and respecting the issues of *"Equity"*.

Most farmers had no ties to indigenous / traditional communities, nor knowledge of techniques, use of seeds and medicinal plants, these being practices covered by the theme "*Cultural Diversity*". Regarding food sovereignty, 66% of farmers reported that not all family members have access to culturally appropriate food. But it was never necessary to decrease the size or skip meals due to lack of food. In almost all farms, connection with the indigenous community was reported, either by being part of it or through formal ties.

9.4. Discussion

9.4.1. Good Governance

PISA is a methodology that aims to optimize production based on the use of available resources on property, land, labor, capital, and increase production. It is characterized by being a tool for the dissemination of technological intensification, with the objective of increasing food production, based on sustainable production. That stated, we understand that the new guiding vision brought by the PISA project contributed to guide the planning / organization of the dairy farm. On the theme "Holistic Management", the adoption of a management plan and its monitoring by rural advisors is critical to project success. Some improvement elements worked by these rural advisors and proposed to farmers are pasture management, forage planning, animal nutrition, fertilization management, financial management, genetic improvement of the herd, sanitary management, expansion, etc. Results suggest that such practices are capable of guiding the management of the farm. As pointed out in the study carried out by Hanisch et al. (2019) in the

State of Santa Catarina, farms participating in the research project for the development of techniques in order to improve production obtained high levels in the sustainability assessment

techniques in order to improve production obtained high levels in the sustainability assessment [35]. Related to the theme "Accountability", production data records serve as a management tool for decision making. In the analysis of agricultural systems, the planning techniques developed are mainly directed to the management of pasture. From that point on, the farmer will be able to trace his actions, which involve, for example, animal supplementation programs or herd sales [36]. The group of farmers analyzed had a good participation in associations and cooperatives ("Participation"). Cooperatives that include family farming works the interaction between social and economic elements [37]. In addition to encompassing "socioeconomic" factors, social and environmental components, which if interconnected, constitute "eco-social" factors [38]. Such participation becomes an important element, as it is a place where knowledge exchanges, dialogues, information about services, markets, and technological diffusion. In this way, cooperatives play a key role in maintaining employment and economic viability in local communities in rural areas [37].

9.4.2. Environmental Integrity

The main practice implemented by the PISA project, responsible for the success, was the innovative grazing management, the *"Rotatinuous"* stocking [39]. Pasture management has a multifunctional function directed to the entire pasture ecosystem, thus addressing the processes involved in the production, use and sustainability of the pasture (LEMAIRE, GILLES & HODGSON, JOHN & CHABBI, 2011). Thus, the implementation of *"Rotatinuous"* stocking results in positive outcomes in the short term, as the system is based on flexible rest periods due to fluctuation in pasture growth, benefiting the accumulation of pasture, together with definitions for occupation and density of stocking, thus increasing the harvest efficiency and the benefit of the forage in the cows diet [39]. To obtain greater success in the rate of animal ingestion, increasing productivity, the pre-grazing and post-grazing sward height, as well as the proportion of grazed biomass, determine the excellence of the system [41]. The method enhanced the management of pasture, increasing the consumption of nutrients by the animals per unit of grazing time.

Related to the theme "*Materials and energy*", pasture management in this system is able to achieve a good potential for increasing environmental sustainability through the optimized use of available resources, contributing to soil conservation [42] by reducing the need for inputs, and efficient use of natural resources. The implemented no-tillage method is seen as an essential method that is part of conservation agriculture that works to enhance biodiversity, as well as the biological processes that act on the soil surface, contributing to the preservation of soil and water resources, nutrients availability, optimizing and maintaining crop production [43]. This is because no-till is a method that relates the physical, chemical and biological dimensions of the soil, such as density, infiltration and retention capacities, acting in favor to the conservation of the biodiversity of the entire agroecosystem, bringing benefits to both the producer and the environment [44].

Conservation agriculture is such an important technology, encompassing tools and practices such as preventing loss of arable land, and at the same time regenerating degraded land (*"Land" and "Biodiversity"*). As a way of mitigating greenhouse gases, *"Rotatinuous"* stocking stands out again, since the intake rate has a strong positive correlation with live weight gain, which in turn is negatively related to the methane intensity (CH4). This compound corresponds to 65% of greenhouse gas emissions from livestock worldwide, thus contributing to the carbon footprint of ruminants. That said, definitions of pre-grazing and post-grazing sward height, promoted by the *"Rotatinuous"* grazing, optimize daily consumption by offering a highly nutritious herbage , reducing the production of CH4 [45].

9.4.3. Economic Resilience

With the reduction of production costs, due to the implementation of the "Rotatinuous" stocking - less demand for silage, less demand for supplementation with high protein content, in addition to pasture being of a lower cost feed - farmers were able to increase investment in their property by increasing the number of animals in production, thus increasing productivity. This aspect was highlighted by farmers, as it made possible to improve the financial management of their production system, fitting into the "Investment" theme. This aspect can also be analyzed from an economic and social point of view, since the practice of family farming, together with local cooperatives, depends on the natural resources available in the region. This is due to the common sense of the place and interest in the shared common assets of natural resources, as they depend on the health of the community and the local environment. Thus, farmers and the community, together, contribute to the sustainable development, ensuring and enhancing their own sustainability [46]. In the "Vulnerability" theme, the PISA project stood out for increasing economic resilience, which also contributes to reducing the vulnerability of the production system. Because, together with good financial management and a good management plan adopted on the farms, it makes the property less susceptible to risks that may be related to production instability, instability of the market and price fluctuations, animal dieses and food self-sufficiency [47]. In addition, farmers can access financial loans if necessary, from banks and credit unions, which is a characteristic of the PISA Missões region. National public policies that were developed with a focus on family farming. Such policies emerged in the 1990s, namely the National Family Farming Strengthening Program (PRONAF), Family Farming Insurance (SEAF), Family Farming Price Guarantee Program (PFPAF) and Crop Guarantee Program, which were of paramount importance for the development and transformation of the quality of life of people who depend on agriculture for their livelihood [48].

Practices that aim to profit the ecosystem resources available through biodiversity, instead of overloading them, such as avoiding the use of external inputs, are some of the strategies in the development of more sustainable agricultural production. Such strategies are supported by global initiatives such as the United Nations (UN) 2030 Agenda for Sustainable Development and the Intergovernmental Platform for Biodiversity and Ecosystem Services [49]. As noted, the dairy farms deliver quality and certified products, since the adoption of good agricultural practices to maintain high milk quality is reinforced in the PISA Missões project. Having a certified product adds value to the product, granting a higher financial return and increasing competition in the market [34].

9.4.4. Social Well-Being

The project positively affected all aspects of the lives of the participating families. In addition, farmers were motivated through training, in order to develop their skills and increase their knowledge, so to improve their production system. These issues affect the whole dynamics for quality of life, enhancing the contentment of doing a good job and maintaining good working conditions, which as a consequence opens the way to quality markets for the product delivered [35]. In addition, there is financial improvement, and reduced workload due to the implementation of *"Rotatinuous"* stocking, that facilitates the daily management of the dairy farm. In the *"Fair Trading Practices"* theme farmers participating in the PISA project, showed knowledge of the commercialization prices of their products. During the course of the project, most farms did not usually hire employees and, when a child under the age of 16 is part of the family, they have direct and access to education, in addition to not exercising a risky function on the property. We can link this to the fact that in family farming, most of the work is done by the family itself, making production become a form of autonomous work and linked to the development of the family, as the members can actually see their dedication and passion placed at work, resulting in improved

family property and livelihood [50]. In relation to the theme "*Equity*", the farms proved to be equal in relation to the participation of women in decision making. Regarding the theme "*Human safety and health*", no weaknesses were found due to the fact that the farmers have good quality of life, and good access to health services present in the PISA Missões region. However, we must take into account the various public policies that were created in Brazil in order to address issues of health and food security. Some of them are: Bolsa Família Program, Program for Food Purchase from Family farming, National Program for Land Credit, National Policy on Food and Nutritional Security, National Plan on Food and Nutritional Security [48]. In the theme "*Cultural Diversity*", the results found were contrary to those of Hanish et al. (2019), suggesting that in the PISA Missões project family farming is not related to any indigenous/traditional knowledge [35]. However, we emphasize that the integration of traditional and indigenous knowledge should be encouraged and valued in a participatory manner, as it is a factor that can raise the level of sustainability resulting from the project even further.

PISA Missões Project can be molded according to each farm context. This is a project with a well-founded methodology and action plan, but with flexible strategies, which can be adapted to the demands of each producer and his/her family. The project is executed through a public-private partnership, showing the importance that an action of this size can promote changes in people's lives.

9.5. Conclusions

In general, the technological intervention implemented by the PISA project after three years of operation ensured/promoted dairy farming sustainability. The importance of the connection between Research and Extension is clear during the project. The PISA Missões project, through the institutional arrangement, contributes to the achievement of the project's objectives. Bringing together a management approach characterized by demonstrating the benefits of collective work, in which farmers and study and research entities, through the Juntos Para Competir partnership, work together for the success of the project. When thinking about the transition from a system of conventional to sustainable practices, a series of understandings about the dynamics that compose it are necessary. The conjunction between theory, techniques and social aspects, aiming at a better dissemination of knowledge in a clear, didactic and objective way, enables and stimulates readjustments within a family farming system. One of the main points that promote the success of the PISA project, and which reflected on the issue, is the management of pastures, based on "Rotatinuous" stocking, as it implies several changes within the context of the environmental sustainability of farms, proving to be a sustainable management strategy and rapid implementation. PISA is an example of climate-smart livestock system production, enhancing production and reducing methane emissions per hectare. Thus, the production system can be understood holistically, encompassing environmental, social and economic aspects, among decisions to be made and, actions implemented, about the family farming system. Therefore, throughout the analysis of the project as a whole, it is clear that all the sustainability dimensions advocated by the SAFA tool are related to each other. Thus, demanding a holistic view of the property framework, in which farmers and their families must exercise, modifying their routine of dairy farming management practices, through sustainable methods, strengthening their production and reducing their vulnerabilities.

Funding: This research was funded by CNPq, grant number XXX and Capes COFECUB, project number XXX. **Conflicts of Interest:** The authors declare no conflict of interest.

9.6. References

- 1. IAASTD, I.A. of A.K. Agriculture at the Crossroads; 2009; Vol. 44; ISBN 9781597265386.
- Balcão, L.F.; Longo, C.; Costa, J.H.C.; Uller-Gómez, C.; Filho, L.C.P.M.H.; Hötzel, M.J. Characterisation of smallholding dairy farms in southern Brazil. Anim. Prod. Sci. 2017, 57, 735–745, doi:10.1071/AN15133.
- FAO The State of Food Insecurity in the World Economic crises impacts and lessons learned; 2009; ISBN 9789251062883.
- 4. Cirera, X.; Masset, E. Income distribution trends and future food demand. Philos. Trans. R. Soc. B Biol. Sci. 2010, 365, 2821–2834, doi:10.1098/rstb.2010.0164.
- 5. Pelletier, N.; Tyedmers, P. Forecasting potential global environmental costs of livestock production 2000-2050. Proc. Natl. Acad. Sci. U. S. A. 2010, 107, 18371–18374, doi:10.1073/pnas.1004659107.
- 6. Kearney, J. Food consumption trends and drivers. Philos. Trans. R. Soc. B Biol. Sci. 2010, 365, 2793–2807, doi:10.1098/rstb.2010.0149.
- Franzluebbers, A.J. and Sulc, R. and Russelle, M.. Opportunities and challenges for integrating North-American crop and livestock systems. Grassl. Product. Ecosyst. Serv. 2011, 208–218, doi:10.1079 / 9781845938093.0208.
- Lemaire, G.; Franzluebbers, A.; Carvalho, P.C. de F.; Dedieu, B. Integrated crop-livestock systems: Strategies to achieve synergy between agricultural production and environmental quality. Agric. Ecosyst. Environ. 2014, 190, 4–8, doi:10.1016/j.agee.2013.08.009.
- 9. UN The future we want: Outcome document of the United Nations Conference on Sustainable Development. Rio+20 United Nations Conf. Sustain. Dev. 2012, 41.
- 10. UNGA, U.N.G.A. Transforming our world: the 2030 Agenda for Sustainable Development. Int. J. Mar. Coast. Law 2015, 25, 271–287, doi:10.1163/157180910X12665776638740.
- 11. Moyer, J.D.; Hedden, S. Are we on the right path to achieve the sustainable development goals? World Dev. 2020, 127, 104749, doi:10.1016/j.worlddev.2019.104749.
- 12. Stark, F.; Moulin, C.; Vigne, M. Parte I. Generalidades . Análisis del ciclo de vida (ACV). 2016, 39, 3– 13.
- 13. Sands, D.M. Farming systems research: Clarification of terms and concepts. Exp. Agric. 1986, 22, 87– 104, doi:10.1017/S0014479700014174.
- 14. Carvalho, P.C. de F.; Moraes, A. de; Pontes, L. da S.; Anghinoni, I.; Sulc, R.M.; Batello, C. Definições e terminologias para Sistema Integrado de Produção Agropecuária. Rev. Ciência Agronômica 2014, 45, 1040–1046, doi:10.1590/s1806-66902014000500020.
- 15. Ministério da Agricultura, P. e A.S. de D.A. e C. PISA : programa de produção integrada de sistemas agropecuárias em microbacias hidrográficas : diversificar para produzir com sustentabilidade alimentos seguros e de qualidade 2009.
- 16. FAO Food Outlook; 2020; ISBN 3906570541.
- 17. CNA, Confederação da Agricultura e Pecuária do Brasil & CEPEA, C. de E.A. em E.A. PIB DO AGRONEGÓCIO AVANÇA 1,26% EM JULHO. Pib Do Agronegócio 2020.
- 18. Zocccal, Rosangela. Anuário Leite 2020. Embrapa Gado Leite 2020, 104.
- 19. Rural, D. de P.A. e D. Radiografia da Agropecuária Gaúcha 2020;
- Beukes, P.C.; Scarsbrook, M.R.; Gregorini, P.; Romera, A.J.; Clark, D.A.; Catto, W. The relationship between milk production and farm-gate nitrogen surplus for the Waikato region, New Zealand. J. Environ. Manage. 2012, 93, 44–51, doi:10.1016/j.jenvman.2011.08.013.
- 21. Foote, K.J.; Joy, M.K.; Death, R.G. New Zealand Dairy Farming: Milking Our Environment for All Its Worth. Environ. Manage. 2015, 56, 709–720, doi:10.1007/s00267-015-0517-x.
- 22. Macdonald, K.A.; Penno, J.W.; Lancaster, J.A.S.; Bryant, A.M.; Kidd, J.M.; Roche, J.R. Production and economic responses to intensification of pasture-based dairy production systems. J. Dairy Sci. 2017, 100, 6602–6619, doi:10.3168/jds.2016-12497.
- 23. Muñoz, C.; Letelier, P.A.; Ungerfeld, E.M.; Morales, J.M.; Hube, S.; Pérez-Prieto, L.A. Effects of pregrazing herbage mass in late spring on enteric methane emissions, dry matter intake, and milk production of dairy cows. J. Dairy Sci. 2016, 99, 7945–7955, doi:10.3168/jds.2016-10919.
- 24. Gregorini, P.; Villalba, J.J.; Chilibroste, P.; Provenza, F.D. Grazing management: Setting the table, designing the menu and influencing the diner. Anim. Prod. Sci. 2017, 57, 1248–1268, doi:10.1071/AN16637.
- 25. National Research Council Toward sustainable agricultural systems in the 21st century; 2010; ISBN 0309148960.
- 26. FAO Assessment of Food Agriculture Systems: Guidelines Version 3.0; Rome, 2014; ISBN 9789251084854.

- 27. SANTOS, M.A.P. UNIVERSIDADE FEDERAL DO PARANÁ MARCOS AUGUSTO PALADINI DOS SANTOS PRODUÇÃO INTEGRADA DE SISTEMAS AGROPECUARIOS - PISA: Inovação tecnológica como fator de transformação social., Universidade Federal de Paraná, Curitiba, 2017.
- Emater/RS-Ascar Relatório socioeconômico da cadeia produtiva do leite no Rio Grande do Sul: 2019.
 2019, 114.
- 29. Ministerio de Desenvolvimento Agrário Perfil Territorial Fronteira Noroeste-RS. 2015, 1–9.
- 30. CGMA Perfil Territorial Missões RS; 2015;
- 31. Ecomaster, E.A.; Missões, P.M. de C. das Campina das Missões Plano Municipal de Saneamento Básico; 2014;
- 32. Federativa, B.; Brasil, D.O.; Do, E.; Grande, R.I.O.; Sul, D.O. Município de São Pedro do Butiá Plano Municipal de Saneamento Básico; 2013;
- PREFEITURA MUNICIPAL DE CAMPINA DAS MISSÕES PMGIRS Plano Municipal de Gestão Integrada dos Resíduos Sólidos; 2014;
- 34. FAO SUSTAINABILITY ASSESSMENT OF FOOD AND AGRICULTURE SYSTEMS:Smallholders App; Rome, 2015; Vol. 0; ISBN 9789251087893.
- 35. Hanisch, A.L.; Negrelle, R.R.B.; Bonatto, R.A.; Nimmo, E.R.; Lacerda, A.E.B. Evaluating sustainability in traditional silvopastoral systems (caívas): Looking beyond the impact of animals on biodiversity. Sustain. 2019, 11, doi:10.3390/su11113098.
- Moore, A.D.; Holzworth, D.P.; Herrmann, N.I.; Brown, H.E.; de Voil, P.G.; Snow, V.O.; Zurcher, E.J.; Huth, N.I. Modelling the manager: Representing rule-based management in farming systems simulation models. Environ. Model. Softw. 2014, 62, 399–410, doi:10.1016/j.envsoft.2014.09.001.
- 37. Psarikidou, K.; Szerszynski, B. Growing the social: Alternative agrofood networks and social sustainability in the urban ethical foodscape. Sustain. Sci. Pract. Policy 2012, 8, 30–39, doi:10.1080/15487733.2012.11908082.
- 38. Peeters, J. The place of social work in sustainable development: Towards ecosocial practice. Int. J. Soc. Welf. 2012, 21, 287–298, doi:10.1111/j.1468-2397.2011.00856.x.
- Carvalho, P.C.F. Can grazing behaviour support innovations in grassland management? 22nd Int. Grassl. Congr. 2013, 1, 1134–1148.
- 40. Lemaire, Gilles and Hodgson, John and Chabbi, A. Grassland productivity and ecosystem services; 2011;
- Mezzalira, J.C.; de Faccio Carvalho, P.C.; Fonseca, L.; Bremm, C.; Reffatti, M.V.; Poli, C.H.E.C.; da Trindade, J.K. Aspectos metodológicos do comportamento ingestivo de bovinos em pastejo. Rev. Bras. Zootec. 2011, 40, 1114–1120, doi:10.1590/S1516-35982011000500024.
- 42. Capper, J.L.; Cady, R.A.; Bauman, D.E. The environmental impact of dairy production: 1944 compared with 2007. J. Anim. Sci. 2009, 87, 2160–2167, doi:10.2527/jas.2009-1781.
- 43. FAO What is Conservation Agriculture? Available online: http://www.fao.org/ag/ca/1a.html.
- Sayed, A.; Sarker, A.; Kim, J.E.; Rahman, M.; Mahmud, M.G.A. Environmental sustainability and water productivity on conservation tillage of irrigated maize in red brown terrace soil of Bangladesh. J. Saudi Soc. Agric. Sci. 2020, 19, 276–284, doi:10.1016/j.jssas.2019.03.002.
- 45. Zubieta, Á.S.; Savian, J.V.; de Souza Filho, W.; Wallau, M.O.; Gómez, A.M.; Bindelle, J.; Bonnet, O.J.F.; de Faccio Carvalho, P.C. Does grazing management provide opportunities to mitigate methane emissions by ruminants in pastoral ecosystems? Sci. Total Environ. 2021, 754, 142029, doi:10.1016/j.scitotenv.2020.142029.
- 46. Giagnocavo, C.; Galdeano-Gómez, E.; Pérez-Mesa, J.C. Cooperative longevity and sustainable development in a family farming system. Sustain. 2018, 10, 1–15, doi:10.3390/su10072198.
- Gayatri, S.; Gasso-tortajada, V.; Vaarst, M. Assessing Sustainability of Smallholder Beef Cattle Farming in Indonesia: A Case Study Using the FAO SAFA Framework. J. Sustain. Dev. 2016, 9, 236, doi:10.5539/jsd.v9n3p236.
- 48. Berchin, I.I.; Nunes, N.A.; de Amorim, W.S.; Alves Zimmer, G.A.; da Silva, F.R.; Fornasari, V.H.; Sima, M.; de Andrade Guerra, J.B.S.O. The contributions of public policies for strengthening family farming and increasing food security: The case of Brazil. Land use policy 2019, 82, 573–584, doi:10.1016/j.landusepol.2018.12.043.
- Garibaldi, L.A.; Gemmill-Herren, B.; D'Annolfo, R.; Graeub, B.E.; Cunningham, S.A.; Breeze, T.D. Farming Approaches for Greater Biodiversity, Livelihoods, and Food Security. Trends Ecol. Evol. 2017, 32, 68–80, doi:10.1016/j.tree.2016.10.001.
- 50. Ploeg, van Ten qualities of family farming. Farming Matters 2013, 29, 8–11.

10. CONSIDERAÇÕES FINAIS

A contribuição do presente estudo foi mostrar a efetividade da intervenção tecnológica do Projeto PISA, em propriedades rurais leiteiras, localizadas no Rio Grande do Sul, Brasil, cujo objetivo principal é a disseminação de tecnologias de intensificação agrícola sustentáveis. Sendo possível, por meio da utilização de uma ferramenta de avaliação de sustentabilidade SAFA Smallholders App, reconhecida internacionalmente, foi possível avaliar a sustentabilidade das propriedades rurais leiteiras, nas quatro dimensões de sustentabilidade.

De acordo com a ferramenta SAFA, as propriedades rurais leiteiras alcançaram o nível "ótimo" em todos os 21 temas de sustentabilidade, indicando que as metodologias propostas pelo PISA, como a prática do manejo rotatínuo de pastagens, práticas conservacionistas de manejo do solo, utilização eficiente e racional de insumos e energia, bem-estar animal, gestão financeira, além de uma visão holística da propriedade, conseguem elevar a produtividade do sistema, otimizando a produção leiteira de uma maneira sustentável.

A adoção de práticas agrícolas sustentáveis propostas pelo PISA, ainda impactam positivamente a qualidade de vida dos produtores e seus familiares, pois além do melhor retorno financeiro devido ao aumento da produtividade, a carga de trabalho é reduzida, já que as propriedades são caracterizadas no âmbito da agricultura familiar.

Este estudo ressalta a importância da implementação de práticas agrícolas sustentáveis em propriedades leiteiras, que contribuem para o melhor desenvolvimento da gestão da propriedade, do meio ambiente, da gestão financeira e, da qualidade de vida dos produtores.

REFERÊNCIAS

ALTIERI, M.; NICHOLLS, C. Un método agroecológico rápido para la evaluación de la sostenibilidad de cafetales. **Manejo Integrado de Plagas y Agroecología**, Turrialba, n. 64, p. 17–24, 2002. Disponível em: http://repositorio.bp. ibliotecaorton.catie.ac.cr/

bitstream/handle/11554/6866/A2039e.pdf?sequence=1&isAllowed=y. Acesso em: 8 set. 2020.

BALBINO, C. L. *et al.* Evolução tecnológica e arranjos produtivos de sistemas de integração lavoura-pecuária-floresta no Brasil. **Pesquisa Agropecuária Brasileira**, Brasília, DF, v. 46, n. 10, p. 1-12, 2011.

BELL, L. W.; MOORE, A. D. Integrated crop-livestock systems in Australian agriculture: trends, drivers and implications. **Agricultural Systems**, Barking, v. 111, p. 1-12, 2012.

BEUKES, P. C. *et al.* The relationship between milk production and farm-gate nitrogen surplus for the Waikato region, New Zealand. **Journal of Environmental Management**, London, v. 93, n. 1, p. 44–51, 2012. Disponível em: http://dx.doi.org/10.1016/j.jenvman.2011.08.013. Acesso em: 10 dez. 2020.

BINDER, C. R.; FEOLA, G.; STEINBERGER, J. K. Considering the normative, systemic and procedural dimensions in indicator-based sustainability assessments in agriculture. **Environmental Impact Assessment Review**, New York, v. 30, p. 71–81, 2010.

BRASIL. Ministério da Agricultura, Pecuária e Abastecimento. **PISA:** programa de produção integrada de sistemas agropecuárias em microbacias hidrográficas: diversificar para produzir com sustentabilidade alimentos seguros e de qualidade. Brasília, DF: MAPA/ACS, 2009.

BRIASSOULIS, Helen. Who plans whose sustainability? Alternative roles for planners. **Journal of Environmental Planning and Management**, Abingdon, v. 42, n. 6, p. 889-902, 1999.

CAPPER, J. L.; CADY, R. A.; BAUMAN, D. E. The environmental impact of dairy production: 1944 compared with 2007. **Journal of Animal Science**, Champaign, v. 87, n. 6, p. 2160–2167, 2009.

CARVALHO, P. C. F. *et al.* Definições e terminologias para sistema integrado de produção agropecuária. **Revista Ciência Agronômica**, Fortaleza, v. 45, n. 5, p. 1040–1046, 2014.

CARVALHO, P. C. F. Can grazing behaviour support innovations in grassland management? *In*: INTERNATIONAL GRASSLAND CONGRESS, 22., 2013, Sydney. **Proceedings of the** [...]. Orange: New South Wales Department of Primary Industry, 2013. p. 1134–1148.

COSTA, H. B. A. *et al.* Programs for best dairy management practice in Brazil and their applications. **Journal of Cleaner Production**, Amsterdam, v. 176, p. 1026–1033, 2018. Disponível em: https://doi.org/10.1016/j.jclepro.2017.11.240. Acesso em: 8 dez. 2020.

DILLON, P. *et al.* Optimising financial return from grazing in temperate pastures. *In*: SATELLITE WORKSHOP OF THE XXTH INTERNATIONAL GRASSLAND CONGRESS, 20., 2005, Cork, Ireland. **Utilisation of grazed grass in temperate animal systems:** proceedings of a [...]. Wageningen: Wageningen Academic Publishers, 2005. p. 131-147.

ELOY, Lidiane Raquel *et al.* **Sustentabilidade de propriedades rurais participantes do Projeto de Produção Integrada em Sistemas Agropecuários:** utilização da ferramenta SAFA/FAO. New York: Nações Unidas; Santiago: CEPAL, 2020.

EMATER/RS; ASCAR. **Relatório socioeconômico da cadeia produtiva do leite no Rio Grande do Sul:** 2019. Porto Alegre: EMATER/RS; ASCAR, 2019. 114 p. Disponível em: www.emater.tche.br. Acesso em: 8 dez. 2020.

FAO - FOOD AND AGRICULTURE ORGANIZATION OF THE UNITED NATIONS. **The state of food insecurity in the world 2009:** economic crises: impacts and lessons learned. Rome: FAO, 2009.

FAO - FOOD AND AGRICULTURE ORGANIZATION OF THE UNITED NATIONS. Pro-poor livestock policy initiative status and prospects for smallholder milk production a global perspective. Rome: FAO, 2010.

FAO - FOOD AND AGRICULTURE ORGANIZATION OF THE UNITED NATIONS. **Assessment of food agriculture systems:** guidelines version 3.0. Rome: FAO, 2014.

FAO - FOOD AND AGRICULTURE ORGANIZATION OF THE UNITED NATIONS. **Shaping the future of livestock:** sustainably, responsibly, efficiently. Rome: FAO, 2018a. 20 p. Disponível em: http://www.fao.org/3/i8384en/I8384EN.pdf. Acesso em: 8 dez. 2020.

FAO - FOOD AND AGRICULTURE ORGANIZATION OF THE UNITED NATIONS. Transforming food and agriculture to achieve the SDGs: 20 interconnected actions to guide decision-makers. Rome: FAO, 2018b.

FOLEY, J. A. *et al.* Amazonia revealed: forest degradation and loss of ecosystem goods and services in the Amazon Basin. **Frontiers in Ecology and the Environment**, Washington, DC, v. 5, n. 1, p. 25–32, 2007.

FOLEY, J. A. *et al.* Solutions for a cultivated planet. **Nature**, London, v. 478, n. 7369, p. 337–342, 2011.

FOOTE, K. J.; JOY, M. K.; DEATH, R. G. New Zealand dairy farming: milking our environment for all its worth. **Environmental Management**, New York, v. 56, n. 3, p. 709–720, 2015.

FRANZLUEBBERS, A. J.; SULC, R. M.; RUSSELLE, M. P. Opportunities and challenges for integrating North-American crop and livestock systems. *In*: LEMAIRE, G.; HODGSON, J.; CHABBI, A. (ed.). **Grassland productivity and ecosystems services**. Wallingford: CABI, 2011. p. 208–218.

GAITÁN, L. *et al.* Climate-smart livestock systems: an assessment of carbon stocks and GHG emissions in Nicaragua. **PLoS ONE**, San Francisco, v. 11, n. 12, [art.] e0167949, [p. 1–19], 2016.

GASPARATOS, Alexandros. Embedded value systems in sustainability assessment tools and their implications. **Journal of Environmental Management**, London, v. 91, n. 8, p. 1613-1622, 2010.

GASSO, V. *et al.* Generic sustainability assessment themes and the role of context: the case of Danish maize for german biogas. **Ecological Indicators**, New York, v. 49, p. 143–153, 2015.

GIBBS, H. K. *et al.* Tropical forests were the primary sources of new agricultural land in the 1980s and 1990s. **Proceedings of the National Academy of Sciences of the United States of America**, Washington, DC, v. 107, n. 38, p. 16732–16737, 2010.

GODFRAY, H. C. J. *et al.* Food security: the challenge of feeding 9 billion people. **Science**, Washington, DC, v. 327, n. 5967, p. 812–818, 2010. Disponível em: https://science.sciencemag.org/content/327/5967/812. Acesso em: 8 dez. 2020.

HAVSTAD, K. M. *et al.* Ecological services to and from rangelands of the United States. **Ecological Economics**, Amsterdam, v. 64, n. 2, p. 261–268, 2007.

HERRERO, M. *et al.* Smart investments in sustainable food production: revisiting mixed crop-livestock systems. **Science**, Washington, DC, v. 327, p. 822-825, 2010.

IBGE - INSTITUTO BRASILEIRO DE GEOGRAFIA E ESTATÍSTICA. **Cidades@:** Rio Grande do Sul: pecuária. [Banco de Dados]. Rio de Janeiro, [2018]. Disponível em: https://cidades.ibge.gov.br/brasil/rs/pesquisa/18/16459. Acesso em: 28 fev. 2021.

LE GAL, P.-Y. *et al.* How does research address the design of innovative agricultural production systems at the farm level? A review. **Agricultural Systems**, Barking, v. 104, n. 9, p. 714-728, 2011.

LÉLÉ, Sharachchandra; NORGAARD, Richard B. Sustainability and the scientist's burden. **Conservation Biology**, Boston, v. 10, n. 2, p. 354-365, 1996.

LEMAIRE, Gilles; HODGSON, John; CHABBI, Abad (ed.). **Grassland productivity and ecosystem services**. Wallingford: Cabi, 2011.

LEMAIRE, G. *et al.* Integrated crop-livestock systems: strategies to achieve synergy between agricultural production and environmental quality. **Agriculture, Ecosystems and Environment**, Amsterdam, v. 190, p. 4–8, 2014. Disponível em: http://dx.doi.org/10.1016/j.agee.2013.08.009. Acesso em: 2 set. 2020.

MACDONALD, K. A. *et al.* Production and economic responses to intensification of pasture-based dairy production systems. **Journal of Dairy Science**, Champaign, v. 100, n. 8, p. 6602–6619, 2017. Disponível em: http://dx.doi.org/10.3168/jds.2016-12497. Acesso em: 2 set. 2020.

MATTE JÚNIOR, A. A.; JUNG, C. F. Produção leiteira no Brasil e características da bovinocultura leiteira no Rio Grande do Sul. **Ágora**, Santa Cruz do Sul, v. 19, n. 1, p. 34-47, 2017.

MARCHAND, Fleur *et al.* Key characteristics for tool choice in indicator-based sustainability assessment at farm level. **Ecology and Society**, Ottawa, v. 19, n. 3, [art.] 46, 2014.

MERICO, L. F. K. Proposta metodológica de avaliação do desenvolvimento econômico na região do Vale do Itajaí (SC) através de indicadores ambientais. **Revista Dynamis**, Blumenau, v. 5, n. 19, p. 59-67, 1997.

MEZZALIRA, J. C. *et al.* Aspectos metodológicos do comportamento ingestivo de bovinos em pastejo. **Revista Brasileira de Zootecnia**, Viçosa, MG, v. 40, n. 5, p. 1114–1120, 2011.

MINEUR, Eva. **Towards sustainable development:** indicators as a tool of local governance. 2007. 281 f. Thesis (Doctoral) - Department of Political Science, Faculty of Social Sciences, Umeå University, Umeå, 2007.

NESS, Barry *et al.* Categorising tools for sustainability assessment. **Ecological Economics**, Amsterdam, v. 60, n. 3, p. 498-508, 2007.

NRC - NATIONAL RESEARCH COUNCIL. **Toward sustainable agricultural** systems in the 21st century. Washington, DC: NRC, 2010.

MORAES, Anibal *et al.* Integrated crop–livestock systems in the Brazilian subtropics. **European Journal of Agronomy**, Amsterdam, v. 57, p. 4-9, 2014.

OLDE, Evelien M. *et al.* Assessing sustainability at farm-level: lessons learned from a comparison of tools in practice. **Ecological Indicators**, New York, v. 66, p. 391–404, 2016.

OLDE, Evelien M.; SAUTIER, Marion; WHITEHEAD, Jay. Comprehensiveness or implementation: challenges in translating farm-level sustainability assessments into action for sustainable development. **Ecological Indicators**, New York, v. 85, p. 1107-1112, 2018.

PETERSON, Erin E. *et al.* An assessment framework for measuring agroecosystem health. **Ecological Indicators**, New York, v. 79, p. 265-275, 2017.

RAVEN, P. H.; WAGNER, D. L. Agricultural intensification and climate change are rapidly decreasing insect biodiversity. **Proceedings of the National Academy of Sciences of the United States of America**, Washington, DC, v. 118, n. 2, p. 1–6, 2021.

ROCHA, D. T.; CARVALHO, G. R. Mercado do leite: fatores que afetam os indicadores. **Anuário do Leite 2019**, Juiz de Fora, p. 14-15, 2019.

ROJAS-DOWNING, M. M. *et al.* Climate change and livestock: impacts, adaptation, and mitigation. **Climate Risk Management**, Amsterdam, v. 16, p. 145–163, 2017. Disponível em: http://dx.doi.org/10.1016/j.crm.2017.02.001. Acesso em: 8 dez. 2020.

RUVIARO, C. F. *et al.* Life cycle cost analysis of dairy production systems in Southern Brazil. **The Science of the Total Environmen**t, Amsterdam, v. 741, [art.] 140273, 2020.

SALA, O. E.; PARUELO, J. M. Ecosystem services in grasslands. *In*: DAYLI, G. C. (ed.). **Nature's services:** societal dependence on natural ecosystem. Washington, DC: Island Press, 1997. p. 237–251.

SALA, O. E. *et al.* Rangeland ecosystem services: nature's supply and humans' demand. *In*: BRISKE, D. D. (ed.). **Rangeland systems:** processes, management and challenges. Berlin: Springer, 2017. (Springer Series on Environmental Management book series). p. 467–489.

SARANDÓN, S. J. El desarrollo y uso de indicadores para evaluar la sustentabilidad de los agroecosistemas. *In*: SEGOVIA, D.; ORTEGA RÍOS, G. **Agroecología:** el camino hacia una agricultura sustentable. Buenos Aires: Ediciones Científicas Americanas, 2002. p. 393–414. Disponível em: https://wp.ufpel.edu.br/consagro/files/2010/10/SARANDON- cap-20-Sustentabilidad.pdf. Acesso em: 8 set. 2020.

SAVIAN, J. V. *et al.* 'Rotatinuous' stocking as a climate-smart grazing management strategy for sheep production. **The Science of the Total Environment**, Amsterdam, v. 753, [art.] 141790, 2021. Disponível em: https://doi.org/10.1016/j.scitotenv.2020.141790. Acesso em: 10 abr. 2021.

SCHADER, Christian *et al.* Scope and precision of sustainability assessment approaches to food systems. **Ecology and Society**, Ottawa, v. 19, n. 3, [art.] 42, 2014.

SCHONS, R. M. T. *et al.* 'Rotatinuous' stocking: an innovation in grazing management to foster both herbage and animal production. **Livestock Science**, Amsterdam, v. 245, [art.] 104406, 2021. Disponível em: https://doi.org/10.1016/j.livsci.2021.104406. Acesso em:10 abr. 2021.

STARK, F. *et al.* Metodologías para la evaluación de sistemas agropecuarios. Parte I. Generalidades. Análisis del ciclo de vida (ACV) y de las redes ecológicas (ENA). **Pastos y Forrajes**, Matanzas, v. 39, n. 1, p. 3-13, 2016a.

STARK, F. *et al.* Metodologias para la evaluación de sistemas agropecuarios.Parte II . Eficiencia energética (EMERGY), trayectoria de sistemas y ejemplo de un modelo de análisis integral de fincas (GAMEDE). **Pastos y Forrajes**, Matanzas, v. 39, n. 2, p. 81–88, 2016b.

THUROW, R.; KILMAN, S. **Enough:** why the world's poorest starve in an age of plenty. New York: PublicAffairs, 2009.

UN – UNITED NATIONS. **The future we want:** outcome document of the United Nations conference on sustainable development: Rio de Janeiro, Brazil, 20–22 June 2012. [New York]: United Nations, 2012. 41 p. Disponível em: https://sustainabledevelopment.un.org/content/documents/733FutureWeWant.pdf . Acesso em: 10 set. 2020.

VAN ZEIJL-ROZEMA, A.; FERRAGUTO, L.; CARATTI, P. Comparing regionspecific sustainability assessments through indicator systems: feasible or not? **Ecological Economics**, Amsterdam, v. 70, n. 3, p. 475-486, 2011.

WHO - WORLD HEALTH ORGANIZATION. **Ecosystems and human wellbeing:** health synthesis: a report of the Millennium Ecosystem Assessment. Geneva: World Health Organization, 2005. Disponível em: http://www.millenniumassessment.org/documents/document.357.aspx.pdf. Acesso em: 8 dez. 2020.

ZALDIVAR, P. Concepciones teórico-metodológicas para el análisis del medio ambiente y la agricultura. *In*: TORNERO, C. M., LÓPEZ, O. J., ARAGÓN, G. A. (ed.). **Ciencias ambientales y agricultura**. Puebla, México: Benemérita Universidad Autónoma de Puebla, 2006. p. 1–15.

ZHAO, Y.; LIU, Z.; WU, J. Grassland ecosystem services: a systematic review of research advances and future directions. **Landscape Ecology**, Dordrecht, v. 35, n. 4, p. 793–814, 2020. Disponível em: https://doi.org/10.1007/s10980-020-00980-3. Acesso em: 8 dez. 2020.

ZOCCAL, Rosangela. Estados e regiões: destaques em produção. **Anuário do Leite 2020**, Juiz de Fora, p. 38-39, 2020. Disponível em: https://www.embrapa.br/busca-de-publicacoes/-/publicacao/1124722/anuario-leite-2020-leite-de-vacas-felizes. Acesso em: 8 dez. 2020.

APÊNDICES

Apêndice 1 – Normas utilizadas para a preparação do capítulo II

Instructions for Authors: Sustainability

Submission Checklist

Please:

- 1. read the **Aims & Scope** to gain an overview and assess if your manuscript is suitable for this journal;
- use the Microsoft Word template or, LaTeX template to prepare your manuscript;
- make sure that issues about publication ethics, research ethics, copyright, authorship, figure formats, data and references format have been appropriately considered;
- 4. Ensure that all authors have approved the content of the submitted manuscript.
- 5. Authors are encouraged to add a **biography** (optional) to the submission and publish it.

Manuscript Submission Overview

Types of Publications

Sustainability has no restrictions on the length of manuscripts, provided that the text is concise and comprehensive. Full experimental details must be provided so that the results can be reproduced. *Sustainability* requires that authors publish all experimental controls and make full datasets available where possible (see the guidelines on **Supplementary Materials** and references to unpublished data).

Manuscripts submitted to *Sustainability* should neither be published previously nor be under consideration for publication in another journal. The main article types are as follows:

 Articles: Original research manuscripts. The journal considers all original research manuscripts provided that the work reports scientifically sound experiments and provides a substantial amount of new information. Authors should not unnecessarily divide their work into several related manuscripts, although Short Communications of preliminary, but significant, results will be considered. The quality and impact of the study will be considered during peer review.

Reviews: These provide concise and precise updates on the latest progress made in a given area of research. Systematic reviews should follow the PRISMA guidelines.

Submission Process

Manuscripts for *Sustainability* should be submitted online at **susy.mdpi.com**. The submitting author, who is generally the corresponding author, is responsible for the manuscript during the submission and peer-review process. The submitting author must ensure that all eligible co-authors have been included in the author list (read the **criteria to qualify for authorship**) and that they have all read and approved the submitted version of the manuscript. To submit your manuscript, register and log in to the **submission website**. Once you have registered, **click here to go to the submission form for** *Sustainability***. All co-authors can see the manuscript details in the submission system, if they register and log in using the e-mail address provided during manuscript submission.**

Accepted File Formats

Authors must use the **Microsoft Word template** or **LaTeX template** to prepare their manuscript. Using the template file will substantially shorten the time to complete copy-editing and publication of accepted manuscripts. The total amount of data for all files must not exceed 120 MB. If this is a problem, please contact the Editorial Office **sustainability@mdpi.com**. Accepted file formats are:

- Microsoft Word: Manuscripts prepared in Microsoft Word must be converted into a single file before submission. When preparing manuscripts in Microsoft Word, the Sustainability Microsoft Word template file must be used. Please insert your graphics (schemes, figures, etc.) in the main text after the paragraph of its first citation.
- LaTeX: Manuscripts prepared in LaTeX must be collated into one ZIP folder (including all source files and images, so that the Editorial Office can recompile

the submitted PDF). When preparing manuscripts in LaTeX, please use the **Sustainability LaTeX template files**. You can now also use the online application <u>writeLaTeX</u> to submit articles directly to *Sustainability*. The MDPI LaTeX template file should be selected from the writeLaTeX template gallery.

- Supplementary files: May be any format, but it is recommended that you use common, non-proprietary formats where possible (see **below** for further details).
- •

Disclaimer: Usage of these templates is exclusively intended for submission to the journal for peer-review, and strictly limited to this purpose and it cannot be used for posting online on preprint servers or other websites.

Free Format Submission

Sustainability now accepts free format submission:

- We do not have strict formatting requirements, but all manuscripts must contain the required sections: Author Information, Abstract, Keywords, Introduction, Materials & Methods, Results, Conclusions, Figures and Tables with Captions, Funding Information, Author Contributions, Conflict of Interest and other Ethics Statements. Check the Journal *Instructions for Authors* for more details.
- Your references may be in any style, provided that you use the consistent formatting throughout. It is essential to include author(s) name(s), journal or book title, article or chapter title (where required), year of publication, volume and issue (where appropriate) and pagination. DOI numbers (Digital Object Identifier) are not mandatory but highly encouraged. The bibliography software package *EndNote*, *Zotero*, *Mendeley*, *Reference Manager* are recommended.
- When your manuscript reaches the revision stage, you will be requested to format the manuscript according to the journal guidelines.

Cover Letter

A cover letter must be included with each manuscript submission. It should be concise and explain why the content of the paper is significant, placing the findings in the context of existing work and why it fits the scope of the journal. Confirm that neither the manuscript nor any parts of its content are currently under consideration or published in another journal. Any prior submissions of the manuscript to MDPI journals must be acknowledged. The names of proposed and excluded reviewers should be provided in the submission system, not in the cover letter.

Author Biography

Authors are encouraged to add a biography (maximum 150 words) to the submission and publish it. This should be a single paragraph and should contain the following points:

- 1. Authors' full names followed by current positions;
- Education background including institution information and year of graduation (type and level of degree received);
- 3. Work experience;
- 4. Current and previous research interests;
- 5. Memberships of professional societies and awards received.

Manuscript Preparation

General Considerations

Research manuscripts should comprise:

• Front matter: Title, Author list, Affiliations, Abstract, Keywords

- **Research manuscript sections**: Introduction, Materials and Methods, Results, Discussion, Conclusions (optional).
- **Back matter**: Supplementary Materials, Acknowledgments, Author Contributions, Conflicts of Interest, **References**.
- Review manuscripts should comprise the front matter, literature review sections and the back matter. The template file can also be used to prepare the front and back matter of your review manuscript. It is not necessary to follow the remaining structure. Structured reviews and meta-analyses should use the same structure as research articles and ensure they conform to the PRISMA guidelines.
- Graphical Abstract:
- A graphical abstract (GA) is an image that appears alongside the text abstract in the Table of Contents. In addition to summarizing content, it should represent the topic of the article in an attention-grabbing way.

The GA should be a high-quality illustration or diagram in any of the following formats: PNG, JPEG, EPS, SVG, PSD or AI. Written text in a GA should be clear and easy to read, using one of the following fonts: Times, Arial, Courier, Helvetica, Ubuntu or Calibri.

The minimum required size for the GA is 560×1100 pixels (height \times width). When submitting larger images, please make sure to keep to the same ratio.

- Abbreviations should be defined in parentheses the first time they appear in the abstract, main text, and in figure or table captions and used consistently thereafter.
- SI Units (International System of Units) should be used. Imperial, US customary and other units should be converted to SI units whenever possible.
- Accession numbers of RNA, DNA and protein sequences used in the manuscript should be provided in the Materials and Methods section. Also see the section on Deposition of Sequences and of Expression Data.

- Equations: If you are using Word, please use either the Microsoft Equation Editor or the MathType add-on. Equations should be editable by the editorial office and not appear in a picture format.
- Research Data and supplementary materials: Note that publication of your manuscript implies that you must make all materials, data, and protocols associated with the publication available to readers. Disclose at the submission stage any restrictions on the availability of materials or information. Read the information about Supplementary Materials and Data Deposit for additional guidelines.
- **Preregistration:** Where authors have preregistered studies or analysis plans, links to the preregistration must be provided in the manuscript.
- Guidelines and standards: MDPI follows standards and guidelines for certain types of research. See https://www.mdpi.com/editorial_process for further information.

Front Matter

These sections should appear in all manuscript types

- Title: The title of your manuscript should be concise, specific and relevant. It should identify if the study reports (human or animal) trial data, or is a systematic review, meta-analysis or replication study. When gene or protein names are included, the abbreviated name rather than full name should be used.
- Author List and Affiliations: Authors' full first and last names must be provided. The initials of any middle names can be added. The PubMed/MEDLINE standard format is used for affiliations: complete address information including city, zip code, state/province, and country. At least one author should be designated as corresponding author, and his or her email address and other details should be included at the end of the affiliation section. Please read the criteria to qualify for authorship.
- **Abstract:** The abstract should be a total of about 200 words maximum. The abstract should be a single paragraph and should follow the style of structured

abstracts, but without headings: 1) Background: Place the question addressed in a broad context and highlight the purpose of the study; 2) Methods: Describe briefly the main methods or treatments applied. Include any relevant preregistration numbers, and species and strains of any animals used. 3) Results: Summarize the article's main findings; and 4) Conclusion: Indicate the main conclusions or interpretations. The abstract should be an objective representation of the article: it must not contain results which are not presented and substantiated in the main text and should not exaggerate the main conclusions.

 Keywords: Three to ten pertinent keywords need to be added after the abstract. We recommend that the keywords are specific to the article, yet reasonably common within the subject discipline.

Research Manuscript Sections

- Introduction: The introduction should briefly place the study in a broad context and highlight why it is important. It should define the purpose of the work and its significance, including specific hypotheses being tested. The current state of the research field should be reviewed carefully and key publications cited. Please highlight controversial and diverging hypotheses when necessary. Finally, briefly mention the main aim of the workand highlight the main conclusions. Keep the introduction comprehensible to scientists working outside the topic of the paper.
- Materials and Methods: They should be described with sufficient detail to allow others to replicate and build on published results. New methods and protocols should be described in detail while well-established methods can be briefly described and appropriately cited. Give the name and version of any software used and make clear whether computer code used is available. Include any pre-registration codes.
- **Results:** Provide a concise and precise description of the experimental results, their interpretation as well as the experimental conclusions that can be drawn.

- Discussion: Authors should discuss the results and how they can be interpreted in perspective of previous studies and of the working hypotheses. The findings and their implications should be discussed in the broadest context possible and limitations of the work highlighted. Future research directions may also be mentioned. This section may be combined with Results.
- **Conclusions:** This section is not mandatory, but can be added to the manuscript if the discussion is unusually long or complex.
- **Patents:** This section is not mandatory, but may be added if there are patents resulting from the work reported in this manuscript.

Back Matter

- Supplementary Materials: Describe any supplementary material published online alongside the manuscript (figure, tables, video, spreadsheets, etc.).
 Please indicate the name and title of each element as follows Figure S1: title, Table S1: title, etc.
- Funding: All sources of funding of the study should be disclosed. Clearly indicate grants that you have received in support of your research work and if you received funds to cover publication costs. Note that some funders will not refund article processing charges (APC) if the funder and grant number are not clearly and correctly identified in the paper. Funding information can be entered separately into the submission system by the authors during submission of their manuscript. Such funding information, if available, will be deposited to FundRef if the manuscript is finally published. Please add: "This research received no external funding" or "This research was funded by [name of funder] grant number [xxx]" and "The APC was funded by [XXX]" in this section. Check carefully that the details given are accurate and use the standard spelling of funding agency names at https://search.crossref.org/funding, any errors may affect your future funding.

- Acknowledgments: In this section you can acknowledge any support given which is not covered by the author contribution or funding sections. This may include administrative and technical support, or donations in kind (e.g., materials used for experiments).
- Author Contributions: Each author is expected to have made substantial • contributions to the conception or design of the work; or the acquisition, analysis, or interpretation of data; or the creation of new software used in the work; or have drafted the work or substantively revised it; AND has approved the submitted version (and version substantially edited by journal staff that involves the author's contribution to the study); AND agrees to be personally accountable for the author's own contributions and for ensuring that questions related to the accuracy or integrity of any part of the work, even ones in which the author was not personally involved, are appropriately investigated, resolved, and documented in the literature. For research articles with several authors, a short paragraph specifying their individual contributions must be provided. The following statements should be used "Conceptualization, X.X. and Y.Y.; Methodology, X.X.; Software, X.X.; Validation, X.X., Y.Y. and Z.Z.; Formal Analysis, X.X.; Investigation, X.X.; Resources, X.X.; Data Curation, X.X.; Writing – Original Draft Preparation, X.X.; Writing – Review & Editing, X.X.; Visualization, X.X.; Supervision, X.X.; Project Administration, X.X.; Funding Acquisition, Y.Y.", please turn to the **CRediT taxonomy** for the term explanation. For more background on CRediT, see here. "Authorship must include and be limited to those who have contributed substantially to the work. Please read the section concerning the criteria to qualify for authorship carefully".
- Data Availability Statement: In this section, please provide details regarding where data supporting reported results can be found, including links to publicly archived datasets analyzed or generated during the study. Please refer to suggested Data Availability Statements in section "MDPI Research Data

Policies". You might choose to exclude this statement if the study did not report any data.

- Conflicts of Interest: Authors must identify and declare any personal circumstances or interest that may be perceived as influencing the representation or interpretation of reported research results. If there is no conflict of interest, please state "The authors declare no conflict of interest." Any role of the funding sponsors in the choice of research project; design of the study; in the collection, analyses or interpretation of data; in the writing of the manuscript; or in the decision to publish the results must be declared in this section. *Sustainability* does not publish studies funded by the tobacco industry. Any projects funded by industry must pay special attention to the full declaration of funder involvement. If there is no role, please state "The sponsors had no role in the design, execution, interpretation, or writing of the study". For more details please see Conflict of Interest.
- References: References must be numbered in order of appearance in the text (including table captions and figure legends) and listed individually at the end of the manuscript. We recommend preparing the references with a bibliography software package, such as EndNote, ReferenceManager or Zotero to avoid typing mistakes and duplicated references. We encourage citations to data, computer code and other citable research material. If available online, you may use reference style 9. below.

Citations and References in Supplementary files are permitted provided that they also appear in the main text and in the reference list.

In the text, reference numbers should be placed in square brackets [], and placed before the punctuation; for example [1], [1–3] or [1,3]. For embedded citations in the text with pagination, use both parentheses and brackets to indicate the reference number and page numbers; for example [5] (p. 10). or [6] (pp. 101–105). The reference list should include the full title, as recommended by the ACS style guide. Style files for **Endnote** and **Zotero** are available.

References should be described as follows, depending on the type of work:

- 1. Journal Articles: 1. Author 1, A.B.; Author 2, C.D. Title of the article. *Abbreviated Journal Name* **Year**, *Volume*, page range.
- Books and Book Chapters: 2. Author 1, A.; Author 2, B. Book Title, 3rd ed.; Publisher: Publisher Location, Country, Year; pp. 154–196.
- Author 1, A.; Author 2, B. Title of the chapter. In *Book Title*, 2nd ed.; Editor 1, A., Editor 2, B., Eds.; Publisher: Publisher Location, Country, Year; Volume 3, pp. 154–196.
- Unpublished work, submitted work, personal communication:
- 4. Author 1, A.B.; Author 2, C. Title of Unpublished Work. status (unpublished; manuscript in preparation).
- 5. Author 1, A.B.; Author 2, C. Title of Unpublished Work. *Abbreviated Journal Name* stage of publication (under review; accepted; in press).
- Author 1, A.B. (University, City, State, Country); Author 2, C. (Institute, City, State, Country). Personal communication, Year.
- Conference Proceedings:
- Author 1, A.B.; Author 2, C.D.; Author 3, E.F. Title of Presentation. In *Title of the Collected Work* (if available), Proceedings of the Name of the Conference, Location of Conference, Country, Date of Conference; Editor 1, Editor 2, Eds. (if available); Publisher: City, Country, Year (if available); Abstract Number (optional), Pagination (optional).
- Thesis:
- 8. Author 1, A.B. Title of Thesis. Level of Thesis, Degree-Granting University, Location of University, Date of Completion.
- Websites:.
- Title of Site. Available online: URL (accessed on Day Month Year). Unlike published works, websites may change over time or disappear, so we encourage you create an archive of the cited website using a service such as WebCite. Archived websites should be cited using the link provided as follows:

10. Title of Site. URL (archived on Day Month Year).

See the **Reference List and Citations Guide** for more detailed information.

Preparing Figures, Schemes and Tables

- File for Figures and Schemes must be provided during submission in a single zip archive and at a sufficiently high resolution (minimum 1000 pixels width/height, or a resolution of 300 dpi or higher). Common formats are accepted, however, TIFF, JPEG, EPS and PDF are preferred.
- *Sustainability* can publish multimedia files in articles or as supplementary materials. Please contact the editorial office for further information.
- All Figures, Schemes and Tables should be inserted into the main text close to their first citation and must be numbered following their number of appearance (Figure 1, Scheme I, Figure 2, Scheme II, Table 1, *etc.*).
- All Figures, Schemes and Tables should have a short explanatory title and caption.
- All table columns should have an explanatory heading. To facilitate the copyediting of larger tables, smaller fonts may be used, but no less than 8 pt. in size. Authors should use the Table option of Microsoft Word to create tables.
- Authors are encouraged to prepare figures and schemes in color (RGB at 8-bit per channel). There is no additional cost for publishing full color graphics.

Supplementary Materials, Data Deposit and Software Source Code

MDPI Research Data Policies

MDPI is committed to supporting open scientific exchange and enabling our authors to achieve best practices in sharing and archiving research data. We encourage all authors of articles published in MDPI journals to share their research data. Individual journal guidelines can be found at the journal 'Instructions for Authors' page. Data sharing policies concern the minimal dataset that supports the central findings of a published study. Generated data should be publicly available and cited in accordance with journal guidelines.

MDPI data policies are informed by **TOP Guidelines**.

Where ethical, legal or privacy issues are present, data should not be shared. The authors should make any limitations clear in the Data Availability Statement upon submission. Authors should ensure that data shared are in accordance with consent provided by participants on the use of confidential data.

Data Availability Statements provide details regarding where data supporting reported results can be found, including links to publicly archived datasets analyzed or generated during the study.

Below are suggested Data Availability Statements:

- Data available in a publicly accessible repository The data presented in this study are openly available in [repository name e.g., FigShare] at [doi], reference number [reference number].
- Data available in a publicly accessible repository that does not issue DOIs Publicly available datasets were analyzed in this study. This data can be found here: [link/accession number].
- Data available on request due to restrictions eg privacy or ethicalThe data presented in this study are available on request from the corresponding author. The data are not publicly available due to [insert reason here].
- 3rd Party DataRestrictions apply to the availability of these data. Data was obtained from [third party] and are available [from the authors / at URL] with the permission of [third party].
- Data sharing not applicableNo new data were created or analyzed in this study. Data sharing is not applicable to this article.

 Data is contained within the article or supplementary material The data presented in this study are available in [insert article or supplementary material here].

Data citation:

[dataset] Authors. Year. Dataset title; Data repository or archive; Version (if any); Persistent identifier (e.g., DOI).

Computer Code and Software

For work where novel computer code was developed, authors should release the code either by depositing in a recognized, public repository such as <u>GitHub</u> or uploading as supplementary information to the publication. The name, version, corporation and location information for all software used should be clearly indicated. Please include all the parameters used to run software/programs analyses.

Supplementary Material

Additional data and files can be uploaded as "Supplementary Files" during the manuscript submission process. The supplementary files will also be available to the referees as part of the peer-review process. Any file format is acceptable; however, we recommend that common, non-proprietary formats are used where possible.

References in Supplementary Files

Citations and References in Supplementary files are permitted provided that they also appear in the reference list of the main text.

Unpublished Data

Restrictions on data availability should be noted during submission and in the manuscript. "Data not shown" should be avoided: authors are encouraged to publish all observations related to the submitted manuscript as Supplementary Material. "Unpublished data" intended for publication in a manuscript that is either planned, "in preparation" or "submitted" but not yet accepted, should be cited in the text and a reference should be added in the References section. "Personal Communication" should also be cited in the text and reference added in the Reference style guide).

Remote Hosting and Large Data Sets

Data may be deposited with specialized service providers or institutional/subject repositories, preferably those that use the DataCite mechanism. Large data sets and files greater than 60 MB must be deposited in this way. For a list of other repositories specialized in scientific and experimental data, please consult **<u>databib.org</u>** or **<u>re3data.org</u>**. The data repository name, link to the data set (URL) and accession number, doi or handle number of the data set must be provided in the paper. The journal <u>**Data**</u> also accepts submissions of data set papers.

Deposition of Sequences and of Expression Data

New sequence information must be deposited to the appropriate database prior to submission of the manuscript. Accession numbers provided by the database should be included in the submitted manuscript. Manuscripts will not be published until the accession number is provided.

 New nucleic acid sequences must be deposited in one of the following databases: <u>GenBank</u>, <u>EMBL</u>, or <u>DDBJ</u>. Sequences should be submitted to only one database.

- New high throughput sequencing (HTS) datasets (RNA-seq, ChIP-Seq, degradome analysis, ...) must be deposited either in the <u>GEO database</u> or in the NCBI's <u>Sequence Read Archive (SRA)</u>.
- New microarray data must be deposited either in the <u>GEO</u> or the <u>ArrayExpress</u> databases. The "Minimal Information About a Microarray Experiment" (MIAME) guidelines published by the Microarray Gene Expression Data Society must be followed.
- New protein sequences obtained by protein sequencing must be submitted to UniProt (submission tool <u>SPIN</u>). Annotated protein structure and its reference sequence must be submitted to <u>RCSB of Protein Data Bank</u>.

All sequence names and the accession numbers provided by the databases must be provided in the Materials and Methods section of the article.

Deposition of Proteomics Data

Methods used to generate the proteomics data should be described in detail and we encourage authors to adhere to the "<u>Minimum Information About a</u> <u>Proteomics Experiment</u>". All generated mass spectrometry raw data must be deposited in the appropriate public database such as <u>ProteomeXchange</u>, <u>PRIDE</u> or <u>iPOST</u>. At the time of submission, please include all relevant information in the materials and methods section, such as repository where the data was submitted and link, data set identifier, username and password needed to access the data.

Research and Publication Ethics

Research Ethics

Research Involving Human Subjects

When reporting on research that involves human subjects, human material, human tissues, or human data, authors must declare that the investigations were carried out following the rules of the Declaration of Helsinki of 1975 (https://www.wma.net/what-we-do/medical-ethics/declaration-of-helsinki/), revised in 2013. According to point 23 of this declaration, an approval from an ethics committee should have been obtained before undertaking the research. At a minimum, a statement including the project identification code, date of approval, and name of the ethics committee or institutional review board should be stated in Section 'Institutional Review Board Statement' of the article. Data relating to individual participants must be described in detail, but private information identifying participants need not be included unless the identifiable materials are of relevance to the research (for example, photographs of participants' faces that show a particular symptom). Editors reserve the right to reject any submission that does not meet these requirements.

Example of an ethical statement: "All subjects gave their informed consent for inclusion before they participated in the study. The study was conducted in accordance with the Declaration of Helsinki, and the protocol was approved by the Ethics Committee of XXX (Project identification code)."

A written informed consent for publication must be obtained from participating patients who can be identified (including by the patients themselves). Patients' initials or other personal identifiers must not appear in any images. For manuscripts that include any case details, personal information, and/or images of patients, authors must obtain signed informed consent from patients (or their relatives/guardians) before submitting to an MDPI journal. Patient details must be anonymized as far as possible, e.g., do not mention specific age, ethnicity, or occupation where they are not relevant to the conclusions. A <u>template permission</u> form is available to download. A blank version of the form used to obtain permission (without the patient names or signature) must be uploaded with your submission.

You may refer to our sample form and provide an appropriate form after consulting with your affiliated institution. Alternatively, you may provide a detailed justification of why informed consent is not necessary. For the purposes of publishing in MDPI journals, a consent, permission, or release form should include unlimited permission for publication in all formats (including print, electronic, and online), in sublicensed and reprinted versions (including translations and derived works), and in other works and products under open access license. To respect patients' and any other individual's privacy, please do not send signed forms. The journal reserves the right to ask authors to provide signed forms if necessary.

Clinical Trials Registration

Registration

MDPI follows the International Committee of Medical Journal Editors (ICMJE) **<u>guidelines</u>** which require and recommend registration of clinical trials in a public trials registry at or before the time of first patient enrollment as a condition of consideration for publication.

Purely observational studies do not require registration. A clinical trial not only refers to studies that take place in a hospital or involve pharmaceuticals, but also refer to all studies which involve participant randomization and group classification in the context of the intervention under assessment.

Authors are strongly encouraged to pre-register clinical trials with an international clinical trials register and cite a reference to the registration in the abstract and Methods section. Suitable databases include <u>clinicaltrials.gov</u>, <u>the EU Clinical Trials Register</u> and those listed by the World Health Organisation <u>International Clinical Trials Registry Platform</u>.

Approval to conduct a study from an independent local, regional, or national review body is not equivalent to prospective clinical trial registration. MDPI reserves the right to decline any paper without trial registration for further peer-review. However, if the study protocol has been published before the enrolment, the registration can be waived with correct citation of the published protocol.

CONSORT Statement

MDPI requires a completed CONSORT 2010 <u>checklist</u> and <u>flow diagram</u> as a condition of submission when reporting the results of a randomized trial. Templates for these can be found here or on the CONSORT website (<u>http://www.consort-statement.org</u>) which also describes several CONSORT checklist extensions for different designs and types of data beyond two group parallel trials. At minimum, your article should report the content addressed by each item of the checklist.

Borders and Territories

Potential disputes over borders and territories may have particular relevance for authors in describing their research or in an author or editor correspondence address, and should be respected. Content decisions are an editorial matter and where there is a potential or perceived dispute or complaint, the editorial team will attempt to find a resolution that satisfies parties involved.

MDPI stays neutral with regard to jurisdictional claims in published maps and institutional affiliations.

Publication Ethics Statement

Sustainability is a member of the Committee on Publication Ethics (<u>COPE</u>). We fully adhere to its <u>Code of Conduct</u> and to its <u>Best Practice Guidelines</u>.

The editors of this journal enforce a rigorous peer-review process together with strict ethical policies and standards to ensure to add high quality scientific works to the field of scholarly publication. Unfortunately, cases of plagiarism, data falsification, image manipulation, inappropriate authorship credit, and the like, do arise. The editors of *Sustainability* take such publishing ethics issues very seriously and are trained to proceed in such cases with a zero tolerance policy.

Authors wishing to publish their papers in Sustainability must abide to the following:

- Any facts that might be perceived as a possible conflict of interest of the author(s) must be disclosed in the paper prior to submission.
- Authors should accurately present their research findings and include an objective discussion of the significance of their findings.
- Data and methods used in the research need to be presented in sufficient detail in the paper, so that other researchers can replicate the work.
- Raw data should preferably be publicly deposited by the authors before submission of their manuscript. Authors need to at least have the raw data readily available for presentation to the referees and the editors of the journal, if requested. Authors need to ensure appropriate measures are taken so that raw data is retained in full for a reasonable time after publication.
- Simultaneous submission of manuscripts to more than one journal is not tolerated.
- Republishing content that is not novel is not tolerated (for example, an English translation of a paper that is already published in another language will not be accepted).
- If errors and inaccuracies are found by the authors after publication of their paper, they need to be promptly communicated to the editors of this journal so that appropriate actions can be taken. Please refer to our <u>policy</u> <u>regarding Updating Published Papers</u>.
- Your manuscript should not contain any information that has already been published. If you include already published figures or images, please obtain the necessary permission from the copyright holder to publish under the CC-BY license. For further information, see the <u>Rights and Permissions</u> page.
- Plagiarism, data fabrication and image manipulation are not tolerated.
 - Plagiarism is not acceptable in *Sustainability* submissions.Plagiarism includes copying text, ideas, images, or data from another source, even from your own publications, without giving any credit to the original source.

Reuse of text that is copied from another source must be between quotes and the original source must be cited. If a study's design or the manuscript's structure or language has been inspired by previous works, these works must be explicitly cited.

If plagiarism is detected during the peer review process, the manuscript may be rejected. If plagiarism is detected after publication, we may publish a correction or retract the paper.

• Image files must not be manipulated or adjusted in any way that could lead to misinterpretation of the information provided by the original image.

Irregular manipulation includes: 1) introduction, enhancement, moving, or removing features from the original image; 2) grouping of images that should obviously be presented separately (e.g., from different parts of the same gel, or from different gels); or 3) modifying the contrast, brightness or color balance to obscure, eliminate or enhance some information.

If irregular image manipulation is identified and confirmed during the peer review process, we may reject the manuscript. If irregular image manipulation is identified and confirmed after publication, we may correct or retract the paper.

Our in-house editors will investigate any allegations of publication misconduct and may contact the authors' institutions or funders if necessary. If evidence of misconduct is found, appropriate action will be taken to correct or retract the publication. Authors are expected to comply with the best ethical publication practices when publishing with MDPI.

Citation Policy

Authors should ensure that where material is taken from other sources (including their own published writing) the source is clearly cited and that where appropriate permission is obtained.

Authors should not engage in excessive self-citation of their own work.

Authors should not copy references from other publications if they have not read the cited work.

Authors should not preferentially cite their own or their friends', peers', or institution's publications.

Authors should not cite advertisements or advertorial material.

In accordance with COPE guidelines, we expect that "original wording taken directly from publications by other researchers should appear in quotation marks with the appropriate citations." This condition also applies to an author's own work. COPE have produced a discussion document on <u>citation manipulation</u> with recommendations for best practice.

Reviewer Suggestions

During the submission process, please suggest three potential reviewers with the appropriate expertise to review the manuscript. The editors will not necessarily approach these referees. Please provide detailed contact information (address, homepage, phone, e-mail address). The proposed referees should neither be current collaborators of the co-authors nor have published with any of the co-authors of the manuscript within the last five years. Proposed reviewers should be from different institutions to the authors. You may identify appropriate Editorial Board members of the journal as potential reviewers. You may suggest reviewers from among the authors that you frequently cite in your paper.

English Corrections

To facilitate proper peer-reviewing of your manuscript, it is essential that it is submitted in grammatically correct English. Advice on some specific language points can be found <u>here</u>.

If you are not a native English speaker, we recommend that you have your manuscript professionally edited before submission or read by a native English-speaking colleague. This can be carried out by MDPI's <u>English editing service</u>. Professional editing will enable reviewers and future readers to more easily read and assess the content of submitted manuscripts. All accepted manuscripts undergo language editing, however an additional fee will be charged to authors if very extensive English corrections must be made by the Editorial Office: pricing is according to the service <u>here</u>.

Preprints and Conference Papers

Sustainability accepts submissions that have previously been made available as preprints provided that they have not undergone peer review. A preprint is a draft version of a paper made available online before submission to a journal.

MDPI operates *Preprints*, a preprint server to which submitted papers can be uploaded directly after completing journal submission. Note that *Preprints* operates independently of the journal and posting a preprint does not affect the peer review process. Check the *Preprints* instructions for authors for further information.

Expanded and high-quality conference papers can be considered as articles if they fulfill the following requirements: (1) the paper should be expanded to the size of a research article; (2) the conference paper should be cited and noted on the first page of the paper; (3) if the authors do not hold the copyright of the published conference paper, authors should seek the appropriate permission from the copyright holder; (4) authors are asked to disclose that it is conference paper in their cover letter and include a statement on what has been changed compared to the original conference paper. *Sustainability* does not publish pilot studies or studies with inadequate statistical power.

Unpublished conference papers that do not meet the above conditions are recommended to be submitted to the Proceedings series of journals:

Proceedings: https://www.mdpi.com/journal/proceedings

Environmental Sciences Proceedings: https://www.mdpi.com/journal/environsciproc

Authorship

- MDPI follows the International Committee of Medical Journal Editors (<u>ICMJE</u>) guidelines which state that, in order to qualify for authorship of a manuscript, the following criteria should be observed:
- Substantial contributions to the conception or design of the work; or the acquisition, analysis, or interpretation of data for the work; AND

• Drafting the work or revising it critically for important intellectual content; AND Final approval of the version to be published; AND

 Agreement to be accountable for all aspects of the work in ensuring that questions related to the accuracy or integrity of any part of the work are appropriately investigated and resolved.

Those who contributed to the work but do not qualify for authorship should be listed in the acknowledgments. More detailed guidance on authorship is given by the **International Council of Medical Journal Editors (ICMJE)**.

Any change to the author list should be approved by all authors including any who have been removed from the list. The corresponding author should act as a point of contact between the editor and the other authors and should keep co-authors informed and involve them in major decisions about the publication. We reserve the right to request confirmation that all authors meet the authorship conditions.

Reviewers Recommendation

Authors can recommend potential reviewers. Journal editors will check to make sure there are no conflicts of interest before contacting those reviewers, and will not consider those with competing interests. Reviewers are asked to declare any conflicts of interest. Authors can also enter the names of potential peer reviewers they wish to exclude from consideration in the peer review of their manuscript, during the initial submission progress. The editorial team will respect these requests so long as this does not interfere with the objective and thorough assessment of the submission.

Editorial Independence

Lack of Interference With Editorial Decisions

Editorial independence is of utmost importance and MDPI does not interfere with editorial decisions. All articles published by MDPI are peer reviewed and assessed by our independent editorial boards, and MDPI staff are not involved in decisions to accept manuscripts. When making an editorial decision, we expect the academic editor to make their decision based only upon:

- The suitability of selected reviewers;
- Adequacy of reviewer comments and author response;
- Overall scientific quality of the paper.

In all of our journals, in every aspect of operation, MDPI policies are informed by the mission to make science and research findings open and accessible as widely and rapidly as possible.

Editors and Editorial Staff as Authors

Editorial staff or editors shall not be involved in processing their own academic work. Submissions authored by editorial staff/editors will be assigned to at least two independent outside reviewers. Decisions will be made by other Editorial Board

Members who do not have a conflict of interest with the author. Journal staff are not involved in the processing of their own work submitted to any MDPI journals.

Conflict of Interests

According to The International Committee of Medical Journal Editors, "Authors should avoid entering into agreements with study sponsors, both for-profit and nonprofit, that interfere with authors' access to all of the study's data or that interfere with their ability to analyze and interpret the data and to prepare and publish manuscripts independently when and where they choose."

All authors must disclose all relationships or interests that could inappropriately influence or bias their work. Examples of potential conflicts of interest include but are not limited to financial interests (such as membership, employment, consultancies, stocks/shares ownership, honoraria, grants or other funding, paid expert testimonies and patent-licensing arrangements) and non-financial interests (such as personal or professional relationships, affiliations, personal beliefs).

Authors can disclose potential conflicts of interest via the online submission system during the submission process. Declarations regarding conflicts of interest can also be collected via the **MDPI disclosure form**. The corresponding author must include a summary statement in the manuscript in a separate section "Conflicts of Interest" placed just before the reference list. The statement should reflect all the collected potential conflict of interest disclosures in the form.

See below for examples of disclosures:

Conflicts of Interest: Author A has received research grants from Company A. Author B has received a speaker honorarium from Company X and owns stocks in Company Y. Author C has been involved as a consultant and expert witness in Company Z. Author D is the inventor of patent X. If no conflicts exist, the authors should state:

Conflicts of Interest: The authors declare no conflicts of interest.

Editorial Procedures and Peer-Review

Initial Checks

All submitted manuscripts received by the Editorial Office will be checked by a professional in-house *Managing Editor* to determine whether they are properly prepared and whether they follow the ethical policies of the journal, including those for human and animal experimentation. Manuscripts that do not fit the journal's ethics policy or do not meet the standards of the journal will be rejected before peer-review. Manuscripts that are not properly prepared will be returned to the authors for revision and resubmission. After these checks, the *Managing Editor* will consult the journals' *Editor-in-Chief* or *Associate Editors* to determine whether the manuscript fits the scope of the journal and whether it is scientifically sound. No judgment on the potential impact of the work will be made at this stage. Reject decisions at this stage will be verified by the *Editor-in-Chief*.

Peer-Review

Once a manuscript passes the initial checks, it will be assigned to at least two independent experts for peer-review. A single-blind review is applied, where authors' identities are known to reviewers. Peer review comments are confidential and will only be disclosed with the express agreement of the reviewer.

In the case of regular submissions, in-house assistant editors will invite experts, including recommendations by an academic editor. These experts may also include *Editorial Board Members* and Guest Editors of the journal. Potential reviewers suggested by the authors may also be considered. Reviewers should not have published with any of the co-authors during the past five years and should not currently work or collaborate with any of the institutions of the co-authors of the submitted manuscript.

Optional Open Peer-Review

The journal operates optional open peer-review: Authors are given the option for all review reports and editorial decisions to be published alongside their manuscript. In addition, reviewers can sign their review, i.e., identify themselves in the published review reports. Authors can alter their choice for open review at any time before publication, but once the paper has been published changes will only be made at the discretion of the *Publisher* and *Editor-in-Chief*. We encourage authors to take advantage of this opportunity as proof of the rigorous process employed in publishing their research. To guarantee impartial refereeing, the names of referees will be revealed only if the referees agree to do so, and after a paper has been accepted for publication.

Editorial Decision and Revision

All the articles, reviews and communications published in MDPI journals go through the peer-review process and receive at least two reviews. The in-house editor will communicate the decision of the academic editor, which will be one of the following:

• Accept after Minor Revisions:

The paper is in principle accepted after revision based on the reviewer's comments. Authors are given five days for minor revisions.

• Reconsider after Major Revisions:

The acceptance of the manuscript would depend on the revisions. The author needs to provide a point by point response or provide a rebuttal if some of the reviewer's comments cannot be revised. Usually, only one round of major revisions is allowed. Authors will be asked to resubmit the revised paper within a suitable time frame, and the revised version will be returned to the reviewer for further comments.

• Reject and Encourage Resubmission:

If additional experiments are needed to support the conclusions, the manuscript will be rejected and the authors will be encouraged to re-submit the paper once further experiments have been conducted.

• Reject.

The article has serious flaws, and/or makes no original significant contribution. No offer of resubmission to the journal is provided.

All reviewer comments should be responded to in a point-by-point fashion. Where the authors disagree with a reviewer, they must provide a clear response.

Author Appeals

Authors may appeal a rejection by sending an e-mail to the Editorial Office of the journal. The appeal must provide a detailed justification, including point-by-point responses to the reviewers' and/or Editor's comments. The *Managing Editor* of the journal will forward the manuscript and related information (including the identities of the referees) to the Editor-in-Chief, Associate Editor, or Editorial Board member. The academic Editor being consulted will be asked to give an advisory recommendation on the manuscript and may recommend acceptance, further peer-review, or uphold the original rejection decision. A reject decision at this stage is final and cannot be reversed.

In the case of a special issue, the *Managing Editor* of the journal will forward the manuscript and related information (including the identities of the referees) to the *Editor-in-Chief* who will be asked to give an advisory recommendation on the manuscript and may recommend acceptance, further peer-review, or uphold the original rejection decision. A reject decision at this stage will be final and cannot be reversed.

Production and Publication

Once accepted, the manuscript will undergo professional copy-editing, English editing, proofreading by the authors, final corrections, pagination, and, publication on the **www.mdpi.com** website.

Promoting Equity, Diversity and Inclusiveness Within MDPI Journals Our Managing Editors encourage the Editors-in-Chief and Associate Editors to appoint diverse expert Editorial Boards. This is also reflective in our multi-national and inclusive workplace. We are proud to create equal opportunities without regard to gender, ethnicity, sexual orientation, age, religion, or socio-economic status. There is no place for discrimination in our workplace and editors of MDPI journals are to uphold these principles in high regard.

VITA

Luísa Cardoso de Mello é brasileira, nascida em 31 de março de 1992, em Porto Alegre/RS, filha de Angela Maria Borba Cardoso e José Luis Kuczynski de Mello. Realizou o seu ensino fundamental na Escola Estadual Professor Leopoldo Tietbohl. Cursou o Ensino Médio no Colégio Estadual Florinda Tubino Sampaio.

Em 2013 ingressou no curso de Bacharelado em Ciências Biológicas, na Pontifícia Universidade Católica do Rio Grande do Sul (PUCRS) e, em 2014 no curso de Zootecnia na Universidade Federal do Rio Grande do Sul (UFRGS). Concluiu sua graduação em Ciência Biológicas em 2017 e iniciou em 2019 o Mestrado Acadêmico. Sob orientação do Prof. Dr. Paulo Cesar de Faccio Carvalho, sendo a área de concentração Relação Clima-Solo-Planta e Animal.